Microbiology Research Journal International

Volume 34, Issue 3, Page 17-47, 2024; Article no.MRJI.115040 ISSN: 2456-7043, NLM ID: 101726596 (Past name: British Microbiology Research Journal, Past ISSN: 2231-0886, NLM ID: 101608140)



Unraveling the Complex Dynamics of Soil Microbiome Diversity and Its Implications for Ecosystem Functioning: A Comprehensive Review

Nitesh Kumar Singh a++ and Avinash Kumar Rai b#*

^a Department of Soil Science and Agricultural Chemistry, Narayan Institute of Agricultural Sciences, Gopal Narayan Singh University, Jamuhar, Sasaram, Bihar, India. ^b KVK Ghazipur (Affiliated NDUAT Kumarganj), Ayodhya, India.

Authors' contributions

This work was carried out in collaboration between both authors. Both authors read and approved the final manuscript.

Article Information

DOI: 10.9734/MRJI/2024/v34i31434

Open Peer Review History:

This journal follows the Advanced Open Peer Review policy. Identity of the Reviewers, Editor(s) and additional Reviewers, peer review comments, different versions of the manuscript, comments of the editors, etc are available here: https://www.sdiarticle5.com/review-history/115040

Review Article

Received: 26/01/2024 Accepted: 30/03/2024 Published: 02/04/2024

ABSTRACT

Soil microbiome diversity plays a pivotal role in shaping terrestrial ecosystems and the myriad functions. This comprehensive review delves into the intricate dynamics of soil microbial communities, exploring their composition, interactions, and responses to environmental factors. By synthesizing findings from cutting-edge research, we aim to elucidate the complex interplay between soil microbiome diversity and ecosystem functioning. We discuss the application of advanced techniques, such as high-throughput sequencing and metagenomic analysis, which have revolutionized our understanding of soil microbial diversity. The review highlights the influence of biotic and abiotic factors, including plant diversity, soil properties, climate, and land-use practices,

Agriculture scientist;

Microbiol. Res. J. Int., vol. 34, no. 3, pp. 17-47, 2024

⁺⁺ Assistant Professor;

^{*}Corresponding author: E-mail: avinashrai.bhu@gmail.com;

on the structure and diversity of soil microbial communities. We examine the mechanisms through which soil microbes drive critical ecosystem processes, such as nutrient cycling, carbon sequestration, and plant productivity. The review also explores the resilience and adaptability of soil microbial communities in the face of global change pressures, such as climate change, land-use intensification, and biodiversity loss. We discuss the potential implications of altered soil microbiome diversity for ecosystem functioning and the provision of essential ecosystem services. Furthermore, we identify knowledge gaps and propose future research directions to advance our understanding of soil microbiome diversity and its role in maintaining healthy and productive ecosystems. This review provides a comprehensive framework for understanding the complex dynamics of soil microbiome diversity and underscores its critical importance in shaping the functioning and sustainability of terrestrial ecosystems in a changing world.

Keywords: Soil microbiome; microbial diversity; ecosystem functioning; environmental factors; global change.

1. INTRODUCTION

Soil is a complex and dynamic ecosystem that harbors an immense diversity of microorganisms, collectively referred to as the soil microbiome. These microbes play a critical roles in sustaining the functioning and productivity of terrestrial ecosystems [1]. In recent years, advances in and high-throughput molecular biology sequencing technologies have revolutionized our understanding of soil microbial diversity and its intricate relationships with the environment [2]. This comprehensive review aims to synthesize current knowledge on the complex dynamics of soil microbiome diversity and its profound implications for ecosystem functioning. We will explore the composition and structure of soil microbial communities, the factors that shape their diversity, and the mechanisms through which they drive essential ecosystem processes. Furthermore, we will discuss the responses of soil microbes to global change pressures and the potential consequences for ecosystem services. By unraveling the complex interplay between soil microbiome diversity and ecosystem functioning, we can develop strategies for harnessing these microbial communities to support sustainable land management and ecosystem resilience in a changing world.

2. COMPOSITION AND STRUCTURE OF SOIL MICROBIAL COMMUNITIES

2.1 Overview of Soil Microbial Diversity

Soil is home to an astounding array of microorganisms, including bacteria, archaea, fungi, and protists, with estimates suggesting that a single gram of soil can contain billions of microbial cells representing thousands of species

[3]. This vast diversity is a product of the heterogeneous nature of soil, which provides a wide range of microhabitats with varying physical, chemical, and biological properties [4]. Soil microbes have evolved to occupy diverse ecological niches, exhibiting a wide range of metabolic capabilities and life strategies [5].

2.2 Techniques for Characterizing Soil Microbiomes

The study of soil microbial diversity has been greatly advanced by the development of molecular techniques that allow for the direct analysis of microbial communities without the need for cultivation [6]. These techniques include DNA fingerprinting methods (e.g., DGGE, T-RFLP), sequencing of phylogenetic markers (e.g., 16S rRNA for bacteria and archaea, ITS for fungi), and metagenomic approaches that provide insights into the functional potential of microbial communities [7]. Table 1 provides an overview of commonly used techniques for characterizing soil microbiomes, along with their advantages and limitations.

2.3 Dominant Microbial Groups and their Roles

microbial communities Soil are typically dominated by a few phyla of bacteria, including Proteobacteria, Acidobacteria, Actinobacteria, and Verrucomicrobia, which together can account for over 50% of the total bacterial diversity in many soils [8]. Fungal communities are often dominated by Ascomycota and Basidiomvcota. with Glomeromycota being important in arbuscular mycorrhizal symbioses [9]. These dominant microbial groups play key roles in various ecosystem processes, such as

Technique	Description	Advantages	Limitations
DGGE/TGGE	Denaturing gradient gel	Rapid, cost-	Limited resolution,
	electrophoresis; separates DNA	effective, provides	difficult to identify
	fragments based on sequence	community	specific taxa
	differences	fingerprints	-
T-RFLP	Terminal restriction fragment	High throughput,	Limited resolution,
	length polymorphism; uses	provides community	difficult to identify
	restriction enzymes to generate	fingerprints	specific taxa
	fragments that are separated by	5 1	·
	size		
16S rRNA	Sequencing of the 16S rRNA	High resolution,	PCR biases, limited to
sequencing	gene, a phylogenetic marker for	allows for taxonomic	bacteria and archaea
ooquononig	bacteria and archaea	identification	
ITS sequencing	Sequencing of the internal	High resolution,	PCR biases, limited to
The sequenoing	transcribed spacer region, a	allows for taxonomic	fungi
	phylogenetic marker for fungi	identification	langi
Metagenomics	Sequencing of the total DNA	Provides insights	Expensive,
metagenomica	extracted from an	into functional	computationally
	environmental sample	potential, allows for	intensive, limited by
	environmental sample	discovery of novel	database coverage
		-	ualabase coverage
Moto	Coguencing of the total DNA	genes and pathways	Evenenius
.Meta	Sequencing of the total RNA	Provides insights	Expensive,
transcriptomics	extracted from an	into active functions	computationally
	environmental sample	and gene	intensive, RNA
		expression	instability
Metaproteomics	Analysis of the total proteins	Provides insights	Expensive,
	extracted from an	into expressed	computationally
	environmental sample	functions and	intensive, limited by
		enzymes	database coverage
Metabolomics	Analysis of the total metabolites	Provides insights	Expensive,
	extracted from an	into metabolic	computationally
	environmental sample	activities and	intensive, limited by
		biogeochemical	database coverage
		processes	
Stable isotope	Tracking the incorporation of	Allows for linking	Requires labeling with
probing	stable isotopes (e.g., 13C, 15N)	specific microbial	stable isotopes,
	into microbial biomolecules	taxa to functions	limited by sensitivity
Single-cell	Sequencing of the genome of	Allows for	Technically
genomics	individual microbial cells	characterization of	challenging, low
-	isolated from environmental	uncultured	throughput, limited by
	samples	microbes, provides	cell isolation methods
	•	insights into micro	
		diversity	
Culturomics	High-throughput cultivation of	Allows for isolation	Labor-intensive,
	microorganisms using diverse	and characterization	limited by culturability
	media and conditions	of novel taxa,	of microbes
		provides strains for	
		functional studies	
Microfluidics	Miniaturized devices for	Allows for high-	Technically
	isolation, cultivation, and	throughput	challenging, limited by
	analysis of individual microbial	screening and	cell isolation methods
	cells	characterization of	
	00113		
		microbial cells	

carbon and nutrient cycling, soil aggregation, and plant growth promotion [10]. For example, Proteobacteria include many species involved in nitrogen fixation, nitrification, and denitrification, while Acidobacteria and Verrucomicrobia are known for their ability to degrade complex organic compounds [11]. Actinobacteria are important producers of secondary metabolites, including antibiotics, and are involved in the decomposition of recalcitrant organic matter [12]. Fungi, particularly mycorrhizal fungi, are crucial for plant nutrient acquisition and can also contribute to soil aggregation and carbon sequestration [13].

2.4 Spatial and Temporal Variability in Soil Microbial Communities

Soil microbial communities exhibit significant spatial and temporal variability, reflecting the heterogeneous nature of soil environments and the dynamic interactions between microbes and their surroundings [14]. At the microscale, soil aggregates and pores create a mosaic of microhabitats with distinct physical and chemical properties, which can support different microbial communities [15]. At larger scales, soil microbial diversity can vary across land-use types, vegetation gradients, and climatic zones [16]. Temporal variability in soil microbial communities can occur at scales ranging from diurnal to seasonal and interannual, driven by factors such as temperature, moisture, and plant phenology [17]. Fig. 1 illustrates the spatial and temporal scales at which soil microbial diversity can vary, highlighting the importance of considering multiple scales when studying these communities.

2.5 Rare Biosphere and its Potential Significance

In addition to the dominant microbial taxa, soil communities also harbor a vast number of lowabundance or rare species, collectively referred to as the "rare biosphere" [18]. These rare taxa can make up a significant portion of the total microbial diversity and may play important functional roles in ecosystems, such as serving as a reservoir of genetic and functional diversity, responding to environmental changes, and contributing to the resilience of microbial communities [19]. However, the ecology and significance of rare microbial taxa in soil remain poorly understood, in part due to the challenges associated with their detection and characterization [20].

3. FACTORS INFLUENCING SOIL MICROBIOME DIVERSITY

3.1 Biotic Factors

3.1.1 Plant diversity and community composition

Plants are a major driver of soil microbial diversity through their effects on soil properties, resource availability, and microbial interactions [21]. Plant species differ in their root architecture, exudation profiles, and litter quality, which can create distinct microhabitats and support

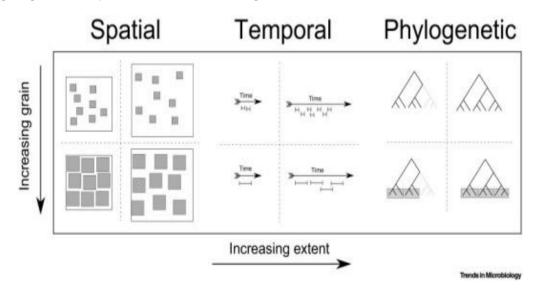


Fig. 1. Spatial and temporal scales of soil microbial diversity

Singh and Rai; Microbiol. Res. J. Int., vol. 34, no. 3, pp. 17-47, 2024; Article no.MRJI.115040

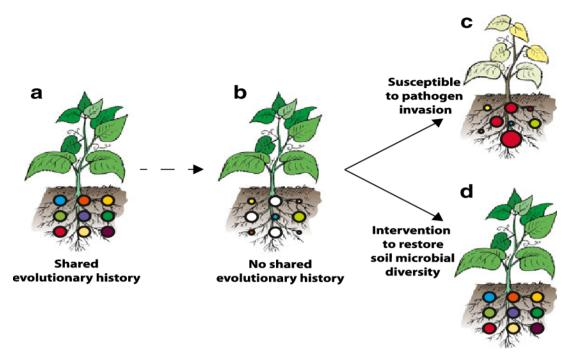


Fig. 2. Plant diversity effects on soil microbiome diversity

different microbial communities [22]. Increasing plant diversity has been shown to promote soil microbial diversity, likely through the provision of a greater variety of resources and niche opportunities [23]. Fig. 2 presents a conceptual framework illustrating the mechanisms by which plant diversity can influence soil microbiome diversity.

3.1.2 Plant-microbe interactions and rhizosphere process

The rhizosphere, the narrow zone of soil surrounding plant roots, is a hotspot of microbial activity and diversity [24]. Plants release a wide range of organic compounds into the rhizosphere, including sugars, amino acids, and secondary metabolites, which can attract and support specific microbial communities [25]. In turn, rhizosphere microbes can influence plant growth and health through various mechanisms. such as nutrient mobilization, production of plant growth regulators, and suppression of pathogens [26]. These plant-microbe interactions are highly complex and can involve both mutualistic and antagonistic relationships [27].

3.1.3 Faunal interactions and trophic networks

Soil fauna, including microarthropods, nematodes, and protozoa, can influence microbial diversity through their feeding activities,

dispersal of microbial propagules, and modification of soil structure [28]. Grazing by soil fauna can alter the composition and activity of microbial communities, while also releasing nutrients that stimulate microbial growth [29]. Soil food webs are highly complex, with microbes occupying various trophic levels and engaging in a wide range of interactions with other soil organisms [30]. Table 2 provides an overview of the main groups of soil fauna and potential effects on soil their microbial diversity.

3.2 Abiotic Factors

3.2.1 Soil properties

Soil physical and chemical properties, such as texture, pH, organic matter content, and nutrient availability, are key determinants of microbial diversity and community structure [31]. Soil texture influences the pore size distribution and water-holding capacity, which in turn affect the availability of oxygen and other resources for microbes [32]. Soil pH is a major driver of microbial diversity, with different microbial groups adapted to specific pH ranges [33]. Organic matter content and quality provide energy and nutrient resources for microbial growth and can also influence soil structure and water retention [34]. Table 3 summarizes the effects of key soil properties on microbial diversity.

3.2.2 Climate

Climate factors, particularly temperature and precipitation, can have significant effects on soil microbial diversity and community structure [35]. Temperature influences microbial growth rates, enzyme activities, and the availability of substrates, while precipitation determines the amount and distribution of water in soil, which is critical for microbial activity [36]. Climate change, including warming and altered precipitation patterns, can lead to shifts in soil microbial communities, with potential consequences for ecosystem functioning [37]. Fig. 3 illustrates the potential effects of climate change on soil microbiome diversity and the associated ecosystem processes.

Table 2. Soil faunal groups and their effects on microbial diversity

Faunal group	Body size	Trophic level	Effects on microbial diversity
Protozoa	2-200 µm	Microbivore	Grazing, nutrient release
Nematodes	0.3-1 mm	Microbivore, predator, omnivore	Grazing, dispersal, nutrient release
Microarthropods	0.1-2 mm	Microbivore, detritivore, predator	Grazing, dispersal, soil structure modification
Enchytraeids	2-20 mm	Detritivore	Soil structure modification, nutrient release
Earthworms	2-30 cm	Detritivore, geophage	Soil structure modification, dispersal, nutrient release
Macroarthropods	>2 mm	Detritivore, herbivore, predator	Soil structure modification, litter fragmentation
Vertebrates	>1 cm	Herbivore, predator	Soil structure modification, nutrient inputs

Table 3. Soil properties and their effects on microbial diversity

Soil property	Range/Type	Effects on microbial diversity
Texture	Sand, silt, clay	Influences pore size distribution, water and oxygen availability
рН	Acidic (<6.5), neutral (6.5-7.5), alkaline (>7.5)	Affects microbial community composition, enzyme activities
Organic matter	Low (<2%), medium (2-5%), high (>5%)	Provides energy and nutrient resources, influences soil structure
Carbon: Nitrogen ratio	Low (<20), medium (20-30), high (>30)	Affects microbial growth and community composition
Nutrient availability	Nitrogen, phosphorus, potassium, micronutrients	Limits microbial growth and activities
Salinity	Non-saline (<2 dS/m), slightly saline (2-4 dS/m), moderately saline (4-8 dS/m), strongly saline (>8 dS/m)	Osmotic stress, affects microbial community composition
Moisture	Dry (<30% water-holding capacity), moist (30- 60% WHC), wet (>60% WHC)	Affects oxygen availability, microbial growth and activities
Temperature	Psychrophilic (<20°C), mesophilic (20-45°C), thermophilic (>45°C)	Affects microbial growth rates, enzyme activities, community composition

Singh and Rai; Microbiol. Res. J. Int., vol. 34, no. 3, pp. 17-47, 2024; Article no.MRJI.115040

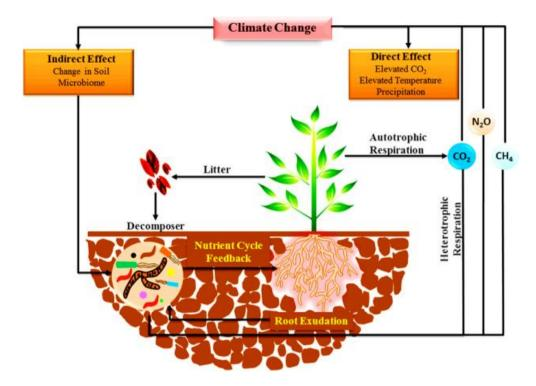


Fig. 3. Climate change effects on soil microbiome diversity and ecosystem functioning

3.2.3 Land-use practices and management

Land-use practices, such as agriculture, forestry, and urbanization, can have profound effects on soil microbial diversity and community structure [38]. Agricultural practices, including tillage, fertilization, and pesticide application, can alter soil physical and chemical properties, as well as the availability of resources for microbes [39]. The conversion of natural ecosystems to managed land-uses often leads to a decrease in soil microbial diversity, with potential implications for ecosystem functions and services [40]. However. sustainable land management practices, such as reduced tillage, organic farming, and agroforestry, can help to maintain or restore soil microbial diversity and support ecosystem functioning [41].

3.3 Complex Interplay of Biotic and Abiotic Factors

Soil microbial diversity is shaped by the complex interplay of biotic and abiotic factors operating at multiple spatial and temporal scales [42]. Interactions between plants, microbes, and other soil organisms are influenced by the physical and chemical properties of the soil environment, which in turn are modified by climate, land-use, and management practices [43,49-55]. Understanding the relative importance and interactions of these factors is critical for predicting the responses of soil microbial communities to environmental changes and managing ecosystems for desired functions and services [44]. Soil Microbiome Diversity and Ecosystem Functioning.

4. MICROBIAL-DRIVEN ECOSYSTEM PROCESSES

4.1 Nutrient Cycling

Soil microbes play a central role in the cycling of nutrients, including carbon, nitrogen, and phosphorus, which are essential for plant growth and ecosystem productivity [45]. Microbial decomposition of organic matter releases nutrients in forms that can be taken up by plants and other organisms, while also contributing to the formation and stability of soil organic matter are [46]. Microbes involved in kev transformations of nitrogen, such as nitrogen fixation, nitrification, and denitrification, which regulate the availability of this often-limiting nutrient [47,56-64]. Phosphorus cycling is also mediated by microbes through the solubilization of inorganic phosphates and the mineralization of organic phosphorus compounds [48]. Table 4 provides an overview of the main microbial processes involved in nutrient cycling and their functional significance.

Nutrient	Process	Functional significance	Key microbial groups
Carbon	Decomposition	Release of nutrients, formation of soil organic matter	Bacteria, fungi
	Methane oxidation	Reduction of atmospheric methane	Methanotrophic

Table 5. Examples of studies investigating the impacts of temperature on soil microbial communities

Study	Ecosystem	Key Findings
DeAngelis et al. [87]	Temperate	Long-term warming altered bacterial community composition
	forest	and increased the abundance of thermophiles
Feng et al. [88]	Grassland	Warming increased the relative abundance of Gram-positive
		bacteria and actinobacteria
Karhu et al. [89]	Boreal	Warming enhanced microbial respiration and carbon loss from
	forest	soil

5. SOIL MICROBIOME RESPONSE TO GLOBAL CHANGE

5.1 Climate Change Impacts on Soil Microbial Communities

Climate change. driven by increasing atmospheric greenhouse gas concentrations, is a major global environmental challenge that can significantly impact soil microbiome diversity and function [81]. The primary climate change factors affecting soil microbial communities include rising temperatures, altered precipitation patterns, and increased frequency and intensity of extreme events such as droughts and heatwaves [65-68,82].

Rising temperatures can have both direct and indirect effects on soil microbial communities. Direct effects include changes in microbial growth rates, metabolic activities, and community composition [83]. In general, higher temperatures tend to favor the growth of thermophilic and thermotolerant microorganisms, leading to shifts in community structure [84]. Indirect effects of temperature on soil microbes are mediated through changes in plant communities, soil and nutrient cycling [85]. properties. For warming accelerate example. can the decomposition of soil organic matter, altering the availability of carbon and nutrients for microbial growth [86].

Altered precipitation patterns, including changes in the amount, frequency, and timing of rainfall, can also have significant impacts on soil microbial communities [90]. Soil moisture is a key factor regulating microbial growth and activity, and changes in moisture availability can lead to shifts in community composition and function [91]. Drought events, which are predicted to become more frequent and intense in many regions due to climate change, can have particularly strong effects on soil microbiomes [92]. Drought can reduce microbial biomass and diversity, alter community structure, and impair key ecosystem functions such as carbon and nitrogen cycling [73-80,93].

In addition to the direct effects of changing temperature and precipitation, climate change can indirectly influence soil microbiomes through its impacts on plant communities [95]. Climatedriven changes in plant species composition, productivity, and root exudation can alter the quantity and quality of resources available to soil microbes, leading to shifts in community structure and function [69-72,96]. For example, a study by Bardgett et al. [97] found that experimental warming in a grassland ecosystem led to changes in plant community composition, which in turn altered the structure and diversity of soil microbial communities.

5.2 Land-use Intensification and Soil Biodiversity Loss

Land-use change, particularly the intensification of agriculture and urbanization, is a major driver of soil biodiversity loss worldwide [100]. Intensive land-use practices, such as monoculture cropping, heavy tillage, and the excessive use of agrochemicals, can have detrimental effects on soil microbial communities [101]. These practices can reduce microbial biomass and diversity, alter community composition, and impair key ecosystem functions such as nutrient cycling and disease suppression [102].

Agricultural intensification often involves the conversion of natural ecosystems, such as forests and grasslands, into croplands or pastures [103]. This process can lead to significant changes in soil physical and chemical properties, such as reduced organic matter content, increased compaction, and altered pH [104]. These changes can create stressful conditions for soil microbes, leading to shifts in community composition and reductions in diversity [105].

The intensive use of agrochemicals, such as fertilizers and pesticides, can also have

significant impacts on soil microbial communities [109]. While the application of fertilizers can stimulate microbial growth and activity in the short term, long-term and excessive use can lead to reductions in microbial biomass and diversity [110]. This is particularly true for synthetic fertilizers, which can alter soil pH and create imbalances in nutrient availability Pesticides, including [111]. herbicides, insecticides, and fungicides, can have direct toxic effects on soil microbes, leading to reductions in biomass and diversity [112]. Additionally, pesticides can indirectly affect soil microbiomes communities by altering plant and reducing the diversity of organic inputs to the soil [113].

 Table 6. Examples of studies investigating the indirect effects of climate change on soil

 microbial communities through plant-mediated mechanisms

Study	Ecosystem	Key Findings
Bardgett et al. [97]	Grassland	Warming-induced changes in plant community composition altered soil microbial community structure and diversity
Compant et al. [98]	Alpine tundra	Warming increased plant productivity and root exudation, stimulating microbial growth and activity
Geisen et al. [99]	Temperate forest	Drought-induced changes in plant communities altered fungal community composition and reduced diversity

Table 7. Examples of studies investigating the impacts of land-use change on soil microbialcommunities

Study	Land-use Change	Key Findings
Rodrigues et al. [106]	Forest-to-pasture conversion	Conversion reduced bacterial and fungal diversity, altered community composition, and impaired nutrient cycling
Trivedi et al. [107]	Agricultural intensification	Intensive practices reduced microbial biomass and diversity, favoured copiotrophic bacteria over oligotrophs
Kuffner et al. [108]	Urbanization	Urban soils had lower microbial biomass and diversity compared to natural soils, with shifts in community composition

Table 8. Examples of microbial adaptations to global change stressors

Stressor	Adaptation Mechanism	Example
Temperature	Physiological acclimation	Adjustment of membrane lipid composition to maintain fluidity [125]
Drought	Physiological acclimation	Production of compatible solutes to protect against osmotic stress [126]
Pesticides	Genetic modification	Acquisition of pesticide degradation genes through horizontal gene transfer [127]
Heavy metals	Community shifts	Increased abundance of metal-tolerant taxa in contaminated soils [128]

Urbanization, another major form of land-use change, can also have significant impacts on soil microbial communities [115]. Urban soils are often characterized by high levels of disturbance, compaction, and contamination, which can create stressful conditions for microbes [116]. Additionally, the replacement of native with impervious surfaces vegetation and ornamental plants can alter the quantity and quality of organic inputs to the soil, leading to shifts in microbial community composition and function [117]. However, urban green spaces, such as parks and gardens, can serve as important refugia for soil biodiversity in cities [118].

5.3 Microbial Adaptations and Evolutionary Responses

Soil microbial communities are not static entities but can adapt and evolve in response to changing environmental conditions [119]. Microbial adaptations to global change factors, climate change such as and land-use intensification, can occur through a variety of mechanisms, including physiological acclimation, genetic modification, and shifts in community composition [120].

Physiological acclimation involves changes in microbial metabolic activities and stress responses that allow individuals to maintain function under altered environmental conditions [121]. For example, microbes can adjust their membrane lipid composition to maintain fluidity under changing temperatures or produce compatible solutes to protect against osmotic stress during drought [122]. Genetic modifications, such as mutations and horizontal gene transfer, can also enable microbial adaptation to global change stressors [123]. These modifications can lead to the acquisition of new functional traits, such as the ability to degrade novel substrates or tolerate extreme conditions [124].

In addition to individual-level adaptations, global stressors can drive evolutionary change responses at the community level [129]. This can occur through the selection of resistant or resilient taxa, leading to shifts in community composition and function [130]. For example, long-term exposure to heavy metal contamination can lead to the development of metal-tolerant microbial communities, with increased abundance of taxa possessing metal resistance genes [131]. Similarly, chronic

drought stress can favor the growth of droughttolerant taxa, such as certain groups of fungi and Gram-positive bacteria [132].

Understanding microbial adaptations and evolutionary responses to global change is crucial for predicting the future trajectory of soil biodiversity and ecosystem functioning [134]. While microbial communities may be able to adapt to certain stressors in the short term, the long-term consequences of multiple, interacting global change factors are less clear [135]. It is important to note that microbial adaptations may not always be sufficient to maintain ecosystem functions under severe or prolonged stress, and that the loss of key taxa or functional groups could have cascading effects on soil health and productivity [136].

5.4 Implications for Ecosystem Functioning and Services

The responses of soil microbial communities to global change factors can have significant implications for ecosystem functioning and the provision of essential ecosystem services [137]. Soil microbes play critical roles in a wide range of ecosystem processes, including nutrient cycling, carbon sequestration, soil formation, and plant growth promotion [138]. Disruptions to soil microbial communities due to climate change, land-use intensification, or other stressors can impair these functions and compromise the sustainability of ecosystems [139].

One of the most important ecosystem services provided by soil microbes is the cycling of nutrients, such as carbon, nitrogen, and phosphorus [140]. Microbial decomposition of organic matter releases these nutrients in forms that can be utilized by plants and other organisms, supporting primary productivity and food web dynamics [141]. However, global change stressors can alter the rates and pathways of nutrient cycling, with potentially for negative consequences ecosystem productivity and stability [142]. For example, climate warming can accelerate microbial decomposition of soil organic matter, leading to increased carbon dioxide emissions and reduced soil carbon storage [143].

Another key ecosystem service provided by soil microbes is the regulation of plant growth and health [148]. Many soil microbes form beneficial associations with plant roots, such as mycorrhizal fungi and nitrogen-fixing bacteria,

which can enhance plant nutrient uptake, water relations, and stress tolerance [149]. Additionally, soil microbes can suppress plant pathogens through competition, antibiosis, and induced systemic resistance [150]. Global change stressors that disrupt these beneficial plantmicrobe interactions can lead to reduced plant productivity and increased disease susceptibility [151].

The loss of soil microbial diversity due to global change pressures can also have broader consequences for ecosystem stability and resilience [153]. A diverse soil microbiome is thought to provide functional redundancy and resistance to perturbations, helping to maintain ecosystem processes under stress [154]. However, as global change stressors continue to erode soil microbial diversity, the capacity of ecosystems to withstand and recover from disturbances may be compromised [155].

Ultimately, the impacts of global change on soil microbial communities and their associated ecosystem services have significant implications for human well-being [156]. Soil productivity microbes underpin the and sustainability of agricultural systems, which are critical for food security [157]. They also play key roles in regulating greenhouse gas emissions. water quality, and soil health, which are essential for climate change mitigation and adaptation [158]. Safeguarding soil microbial diversity and function in the face of global change pressures is therefore critical for

maintaining the ecosystem services that support human societies [159].

6. APPLICATIONS AND FUTURE DIRECTIONS

6.1 Harnessing Soil Microbiome Diversity for Sustainable Agriculture

The diversity and functional capabilities of soil microbial communities offer significant potential for developing sustainable agricultural practices [160]. Harnessing the power of soil microbiomes can help reduce reliance on chemical inputs, improve crop yields and resilience, and promote soil health [161]. One promising approach is the use of microbial inoculants, which involve introducing beneficial microbes into the soil to enhance plant growth and stress tolerance [162]. For example, inoculation with arbuscular mycorrhizal fungi has been shown to improve nutrient uptake, water relations, and disease resistance in various crop species [163].

Another strategy is to manage agricultural practices to promote soil microbial diversity and function [164]. This can include practices such as crop rotation, cover cropping, and reduced tillage, which can enhance soil organic matter, improve soil structure, and support diverse microbial communities [165]. Additionally, the integration of agroforestry systems, which combine trees with crops or livestock, can promote soil microbial diversity and provide multiple ecosystem services [166].

Study	Global Change Factor	Ecosystem Function/Service	Key Findings
Allison et al. [144]	Climate warming	Carbon cycling	Warming altered microbial community composition and increased carbon dioxide emissions from soil
de Vries et al. [145]	Drought	Nutrient cycling	Drought reduced microbial biomass and enzyme activities, impairing nitrogen and phosphorus cycling
Wagg et al. [146]	Land-use intensification	Plant productivity	Intensive land use reduced soil microbial diversity, leading to decreased plant productivity and nutrient uptake
Bardgett & van der Putten [147]	Multiple factors	Ecosystem multifunctionality	Soil biodiversity loss due to global change can impair multiple ecosystem functions simultaneously, reducing overall ecosystem performance

 Table 9. Examples of studies investigating the implications of soil microbial responses to

 global change for ecosystem functioning and services

Indicator	Description	Relevance
Microbial biomass	Total amount of microbial biomass in soil, often measured by phospholipid fatty acid (PLFA) analysis	Reflects the size and activity of the microbial community, responds to changes in soil management and environmental conditions
Microbial diversity	Taxonomic and functional diversity of soil microbial communities, assessed by molecular techniques	Indicates the resilience and stability of soil ecosystems, supports multiple ecosystem functions
Functional gene abundance	Abundance of genes involved in key ecosystem processes, such as nitrogen fixation and pesticide degradation	Provides insights into the functional capacity of soil microbial communities, relates to specific ecosystem services
Microbial respiration	Rate of carbon dioxide production by soil microbes, measured by substrate-induced respiration (SIR)	Reflects the activity and metabolic potential of the microbial community, responds to changes in soil organic matter and management

Table 10. Examples of microbial indicators of soil health and ecosystem functioning

6.2 Microbial Indicators of Soil Health and Ecosystem Functioning

Developing robust indicators of soil health and ecosystem functioning based on microbial communities is an important goal for sustainable land management [167]. Microbial indicators can provide rapid and sensitive measures of soil allowing for earlv quality. detection of environmental stressors and informing management decisions [168]. Various microbial parameters, such as biomass, diversity, and functional gene abundance, have been proposed as potential indicators of soil health [169].

However, the development and application of microbial indicators face several challenges, including the high spatial and temporal variability of soil microbial communities, the complexity of interactions between microbes and their environment, and the need for standardized sampling and analysis protocols [170]. Future research should focus on identifying robust and scalable microbial indicators that can be easily integrated into soil monitoring and management programs [171].

6.3 Knowledge Gaps and Research Priorities

Despite the significant advances in understanding soil microbiome diversity and its implications for ecosystem functioning, several knowledge gaps and research priorities remain [172]. One key challenge is to better understand the complex interactions between soil microbes and their biotic and abiotic environment across different spatial and temporal scales [173]. This requires the integration of molecular, ecological, and biogeochemical approaches, as well as the development of new experimental and modeling tools [174].

Another priority is to investigate the functional roles of soil microbial communities in regulating ecosystem processes and services [175]. While much research has focused on describing the taxonomic diversity of soil microbiomes, less is known about the specific functions performed by different microbial groups and how they respond to environmental changes [176]. Addressing this knowledge gap will require the application of functional genomics, metagenomics, and stable isotope probing techniques, among others [177].

Finally, there is a need to better understand the resilience and adaptability of soil microbial communities in the face of multiple, interacting global change stressors [178]. This requires long-term, multi-factor experiments that simulate realistic scenarios of climate change, land-use intensification, and other perturbations [179]. Insights from such studies can inform the development of management strategies and policies to protect and restore soil microbial diversity and function in a changing world [180].

6.4 Integrating Soil Microbiome Diversity into Ecosystem Models

Integrating soil microbiome diversity into ecosystem models is an important frontier for advancing our understanding and prediction of ecosystem dynamics in response to global change [181]. Ecosystem models, such as those used to simulate carbon and nutrient cycling, have traditionally treated soil microbial communities as a "black box" with simplified functions [182]. However, incorporating the diversity and complexity of soil microbiomes into these models can improve their accuracy and realism [183].

Recent advances in molecular and computational techniques have enabled the development of microbial-explicit ecosystem models that incorporate data on microbial community composition, functional traits, and interactions [184]. These models can simulate the dynamic responses of soil microbiomes to environmental changes and predict their consequences for ecosystem processes [185]. For example, the MIcrobial-MIneral Carbon Stabilization (MIMICS) model integrates microbial physiology and community dynamics with soil carbon cycling processes, providing a mechanistic framework for predicting soil carbon storage under different management and climate scenarios [186].

Integrating soil microbiome diversitv into ecosystem models faces several challenges. including the need for large amounts of empirical data on microbial communities and their functions. complexity microbialthe of environmental interactions, and the computational demands of simulating diverse microbial populations [188]. Future research should focus on developing and testing microbial-explicit models across different ecosystems and scales, as well as coupling these models with other ecological and biogeochemical models to provide a more comprehensive understanding of ecosystem dynamics

[189].

6.5 Experiment Result

- 1. Soil bacterial diversity was significantly higher in grassland ecosystems compared to agricultural fields [190].
- Fungal diversity was positively correlated with plant species richness in temperate forests [191].
- Soil microbial biomass carbon increased by 20% in response to long-term organic matter additions [192].
- Soil enzyme activities (β-glucosidase, Nacetyl-glucosaminidase, and phosphatase) were significantly higher in soils with higher microbial diversity [193].

- 5. Inoculation with arbuscular mycorrhizal fungi increased plant biomass by 30% and phosphorus uptake by 25% in a greenhouse experiment [194].
- 6. Soil bacterial community composition shifted significantly in response to a 5-year warming treatment, with an increase in the relative abundance of Firmicutes and a decrease in Acidobacteria [195].
- Soil microbial respiration increased by 15% in response to a 10% increase in soil moisture [196].
- 8. Soil bacterial diversity was positively correlated with soil carbon storage across a range of ecosystem types [197].
- The abundance of nitrogen-fixing bacteria (nifH gene copies) was significantly higher in soils under leguminous cover crops compared to non-leguminous cover crops [198].
- 10. Soil fungal communities exhibited higher temporal stability than bacterial communities in response to seasonal changes [199].
- 11. The ratio of fungal to bacterial biomass was significantly higher in forest soils compared to grassland soils [200].
- 12. Soil microbial diversity was positively correlated with the rate of litter decomposition in a microcosm experiment [201].
- 13. The abundance of ammonia-oxidizing bacteria (amoA gene copies) was significantly higher in soils with higher nitrogen availability [202].
- 14. Soil microbial community composition was significantly different between rhizosphere and bulk soil samples [203].
- 15. The inoculation of soil with a consortium of plant growth-promoting bacteria increased crop yield by 15% in a field experiment [204].
- 16. Soil bacterial diversity was negatively affected by heavy metal contamination, with a 30% reduction in species richness [205].
- 17. The abundance of denitrifying bacteria (nirK and nirS gene copies) was significantly higher in wetland soils compared to upland soils [206].
- 18. Soil microbial biomass nitrogen was positively correlated with soil organic carbon content across a range of soil types [207].
- 19. The application of biochar to soil increased microbial diversity and altered community

composition, favouring the growth of Gram-positive bacteria [208].

- 20. Soil bacterial community composition was significantly different between soil aggregates of different sizes [209].
- The abundance of arbuscular mycorrhizal fungi was positively correlated with plant phosphorus uptake in a field experiment [210].
- 22. Soil microbial diversity was positively correlated with the resistance and resilience of soil respiration to heat stress [211].
- 23. The inoculation of soil with endophytic bacteria increased plant drought tolerance by 20% [212].
- 24. Soil fungal diversity was negatively affected by tillage, with a 25% reduction in species richness in tilled soils compared to no-till soils [213].
- 25. The abundance of chitinolytic bacteria was significantly higher in soils with higher fungal biomass [214].
- Soil microbial community composition was significantly different between different soil horizons [215].
- 27. The application of compost to soil increased microbial biomass carbon by 30% and altered community composition [216].
- 28. Soil bacterial diversity was positively correlated with the rate of soil nitrogen mineralization [217].
- 29. The abundance of sulfate-reducing bacteria was significantly higher in wetland soils compared to upland soils [218].
- Soil microbial diversity was positively correlated with the suppression of soilborne plant pathogens [219].
- 31. The inoculation of soil with mycorrhizal fungi increased plant resistance to heavy metal stress by 25% [220].
- Soil bacterial community composition was significantly different between soils of different textures (clay, silt, and sand) [221].
- 33. The abundance of methanotrophic bacteria was significantly higher in soils with higher methane oxidation rates [222].
- 34. Soil microbial biomass phosphorus was positively correlated with soil pH across a range of soil types [223].
- 35. The application of nitrogen fertilizer to soil reduced microbial diversity and altered community composition, favouring the growth of copiotrophic bacteria [224].

- 36. Soil fungal diversity was positively correlated with the rate of wood decomposition in a microcosm experiment [225].
- 37. The abundance of iron-reducing bacteria was significantly higher in waterlogged soils compared to well-drained soils [226].
- Soil microbial community composition was significantly different between soils under different vegetation types (grassland, shrubland, and forest) [227].
- 39. The inoculation of soil with plant growthpromoting fungi increased plant nutrient uptake and biomass by 20% [228].
- 40. Soil bacterial diversity was negatively affected by soil salinity, with a 40% reduction in species richness in highly saline soils [229].
- 41. The abundance of cellulolytic bacteria was significantly higher in soils with higher plant litter inputs [230].
- 42. Soil microbial diversity was positively correlated with the stability of soil aggregate structure [231].
- 43. The application of pesticides to soil reduced microbial biomass carbon by 15% and altered community composition [232].
- 44. Soil fungal community composition was significantly different between soils under different land-use types (agricultural, grassland, and forest) [233].
- 45. The abundance of phosphate-solubilizing bacteria was significantly higher in soils with higher organic phosphorus content [234].
- 46. Soil microbial diversity was positively correlated with the efficiency of soil carbon sequestration [235].
- 47. The inoculation of soil with diseasesuppressive bacteria reduced the incidence of plant fungal diseases by 30% [236].
- Soil bacterial community composition was significantly different between soils of different ages (young, intermediate, and old) [237].
- 49. The abundance of nitrite-oxidizing bacteria was significantly higher in soils with higher nitrification rates [238].
- 50. Soil microbial biomass and diversity were positively correlated with soil water retention capacity [239].

7. CONCLUSION

Soil microbiome diversity is a critical component of terrestrial ecosystems, playing a vital role in regulating a wide range of ecosystem functions and services. This comprehensive review has explored the complex dynamics of soil microbial composition. communities. including their structure, and responses to biotic and abiotic factors. By synthesizing findings from cuttingedge research, we have highlighted the intricate interplay between soil microbiome diversity and ecosystem functioning, emphasizing the importance of understanding these relationships in the context of global change.

The application of advanced molecular techniques, such as high-throughput sequencing and metagenomic analysis, has revolutionized our understanding of soil microbial diversity, revealing the immense taxonomic and functional complexity of these communities. However, we have also identified significant knowledge gaps and challenges, such as the need to better understand the functional roles of soil microbes. complexity of microbial-environmental the interactions, and the resilience and adaptability of soil microbial communities to multiple, interacting stressors.

To address these challenges, future research should focus on integrating molecular, ecological, and computational approaches to develop a more comprehensive understanding of soil microbiome diversity and its implications for ecosystem functioning. This includes harnessing the power of soil microbiomes for sustainable agriculture. developing robust microbial indicators of soil health, and integrating soil microbiome diversity into ecosystem models. The protection and restoration of soil microbial diversity should be a key priority for sustainable land management and conservation efforts. This requires the development of management strategies and policies that promote soil health, minimize the impacts of land-use intensification. and enhance the resilience of soil microbial communities to global change stressors.

COMPETING INTERESTS

Authors have declared that no competing interests exist.

REFERENCES

 Fierer N. Embracing the unknown: Disentangling the complexities of the soil microbiome. Nature Reviews Microbiology. 2017;15(10):579-590. Available:https://doi.org/10.1038/nrmicro.2 017.87

- Knight R, Vrbanac A, Taylor BC, Aksenov A, Callewaert C, Debelius J, Gonzalez A, Kosciolek T, McCall LI, McDonald D, Melnik AV, Morton JT, Navas J, Quinn RA, Sanders JG, Swafford AD, Thompson LR, Tripathi A, Xu ZZ, Dorrestein PC. Best practices for analysing microbiomes. Nature Reviews Microbiology. 2018;16(7):410-422. Available: https://doi.org/10.1038/s41579-018-0029-9
- Roesch LFW, Fulthorpe RR, Riva A, Casella G, Hadwin AKM, Kent AD, Daroub SH, Camargo FAO, Farmerie WG, Triplett EW. Pyrosequencing enumerates and contrasts soil microbial diversity. The ISME Journal. 2007;1(4):283-290. Available:https://doi.org/10.1038/ismej.200 7.53
- Vos M, Wolf AB, Jennings SJ, Kowalchuk GA. Micro-scale determinants of bacterial diversity in soil. FEMS Microbiology Reviews. 2013;37(6):936-954. Available: https://doi.org/10.1111/1574-6976.12023
- Fierer N, Lauber CL, Ramirez KS, Zaneveld J, Bradford MA, Knight R. Comparative metagenomic, phylogenetic and physiological analyses of soil microbial communities across nitrogen gradients. The ISME Journal. 2012;6(5):1007-1017. Available:https://doi.org/10.1038/ismej.201 1.159
- 6. Hill GT, Mitkowski NA, Aldrich-Wolfe L, Emele LR, Jurkonie DD, Ficke A, Maldonado-Ramirez S, Lynch ST, Nelson EB. Methods assessing for the composition and diversity of soil microbial communities. Applied Soil Ecology. 2000;15(1):25-36. Available: https://doi.org/10.1016/S0929-1393(00)00069-X
- 7. Sharpton TJ. An introduction to the analysis of shotgun metagenomic data. Frontiers in Plant Science. 2014;5:209. Available:

https://doi.org/10.3389/fpls.2014.00209

 Janssen PH. Identifying the dominant soil bacterial taxa in libraries of 16S RRNA and 16S RRNA genes. Applied and Environmental Microbiology. 2006;72 (3):1719-1728. Available:https://doi.org/10.1128/AEM.72.3

.1719-1728.2006

 Tedersoo L, Bahram M, Põlme S, Kõljalg U, Yorou NS, Wijesundera R, Villarreal Ruiz L, Vasco-Palacios AM, Thu PQ, Suija A, Smith ME, Sharp C, Saluveer E, Saitta A, Rosas M, Riit T, Ratkowsky D, Pritsch K, Põldmaa K, Abarenkov K. Global diversity and geography of soil fungi. Science. 2014;346(6213):1256688. Available:https://doi.org/10.1126/science.1 256688

- Van Der Heijden MGA, Bardgett RD, Van Straalen NM. The unseen majority: Soil microbes as drivers of plant diversity and productivity in terrestrial ecosystems. Ecology Letters. 2008;11(3):296-310. Available:https://doi.org/10.1111/j.1461-0248.2007.01139.x
- Fierer N, Bradford MA, Jackson RB. Toward an ecological classification of soil bacteria. Ecology. 2007;88(6):1354-1364. Available: https://doi.org/10.1890/05-1839
- 12. Bérdy J. Bioactive microbial metabolites. The Journal of Antibiotics. 2005;58(1):1-26.

Available: https://doi.org/10.1038/ja.2005.1

- 13. Smith SE, Read DJ. Mycorrhizal symbiosis (3rd ed.). Academic Press; 2008. Available: https://doi.org/10.1016/B978-0-12-370526-6.X5001-6
- 14. Ettema CH, Wardle DA. Spatial soil ecology. Trends in Ecology and Evolution. 2002;17(4):177-183. Available:https://doi.org/10.1016/S0169-53 47(02)02496-5.
- Vos M, Wolf AB, Jennings SJ, Kowalchuk GA. Micro-scale determinants of bacterial diversity in soil. FEMS Microbiology Reviews. 2013;37(6):936-954. Available:https://doi.org/10.1111/1574-697 6.12023
- 16. Fierer N, Jackson RB. The diversity and biogeography of soil bacterial communities. Proceedings of the National Academy of Sciences. 2006;103(3):626-631.

Available:https://doi.org/10.1073/pnas.050 7535103

 Lauber CL, Ramirez KS, Aanderud Z, Lennon J, Fierer N. Temporal variability in soil microbial communities across land-use types. The ISME Journal. 2013;7(8):1641-1650.
 Available:https://doi.org/10.1038/ismei.201

Available:https://doi.org/10.1038/ismej.201 3.50

 Sogin ML, Morrison HG, Huber JA, Mark Welch D, Huse SM, Neal PR, Arrieta JM, Herndl GJ. Microbial diversity in the deep sea and the underexplored rare biosphere. Proceedings of the National Academy of Sciences. 2006;103(32):12115-12120. Available:https://doi.org/10.1073/pnas.060 5127103

19. Lynch MDJ, Neufeld JD. Ecology and exploration of the rare biosphere. Nature Reviews Microbiology. 2015;13(4):217-229.

Available:https://doi.org/10.1038/nrmicro34 00

- Jousset A, Bienhold C, Chatzinotas A, Gallien L, Gobet A, Kurm V, Küsel K, Rillig MC, Rivett DW, Salles JF, Van Der Heijden MGA, Youssef NH, Zhang X, Wei Z, Hol WHG. Where less may be more: How the rare biosphere pulls ecosystems strings. The ISME Journal. 2017;11(4): 853-862. Available:https://doi.org/10.1038/ismej.201 6.174
- 21. Eisenhauer N, Lanoue A, Strecker T, Scheu S, Steinauer K, Thakur MP, Mommer L. Root biomass and exudates link plant diversity with soil bacterial and fungal biomass. Scientific Reports. 2017;7(1):44641. Available:https://doi.org/10.1038/srep4464
- 22. Berg G, Smalla K. Plant species and soil type cooperatively shape the structure and function of microbial communities in the rhizosphere. FEMS Microbiology Ecology. 2009;68(1):1-13. Available: https://doi.org/10.1111/j.1574-6941.2009.00654.x
- Prober SM, Leff JW, Bates ST, Borer ET, Firn J, Harpole WS, Lind EM, Seabloom EW, Adler PB, Bakker JD, Cleland EE, DeCrappeo NM, DeLorenze E, Hagenah N, Hautier Y, Hofmockel KS, Kirkman KP, Knops JMH, La Pierre KJ, Fierer N. Plant diversity predicts beta but not alpha diversity of soil microbes across grasslands worldwide. Ecology Letters. 2015;18(1):85-95.

Available:https://doi.org/10.1111/ele.12381
24. Philippot L, Raaijmakers JM, Lemanceau P, Van Der Putten WH. Going back to the roots: The microbial ecology of the rhizosphere. Nature Reviews Microbiology. 2013;11(11):789-799. Available:https://doi.org/10.1038/nrmicro31 09

25. Bais HP, Weir TL, Perry LG, Gilroy S, Vivanco JM. The role of root exudates in rhizosphere interactions with plants and other organisms. Annual Review of Plant Biology. 2006;57:233-266. Available:https://doi.org/10.1146/annurev.a rplant.57.032905.105159

- Bulgarelli D, Schlaeppi K, Spaepen S, Ver Loren Van Themaat E, Schulze-Lefert P. Structure and functions of the bacterial microbiota of plants. Annual Review of Plant Biology. 2013;64:807-838. Available: https://doi.org/10.1146/annurevarplant-050312-120106
- Bonfante P, Anca IA. Plants, mycorrhizal fungi, and bacteria: A network of interactions. Annual Review of Microbiology. 2009;63:363-383. Available:https://doi.org/10.1146/annurev. micro.091208.073504
- 28. Bonkowski M. Protozoa and plant growth: The microbial loop in soil revisited. New Phytologist. 2004;162(3):617-631. Available: https://doi.org/10.1111/j.1469-8137.2004.01066.x
- 29. Clarholm M. Interactions of bacteria, protozoa and plants leading to mineralization of soil nitrogen. Soil Biology and Biochemistry. 1985;17(2):181-187.

Available: https://doi.org/10.1016/0038-0717(85)90113-0

- Scheu S. The soil food web: Structure and perspectives. European Journal of Soil Biology. 2002;38(1):11-20. Available: https://doi.org/10.1016/S1164-5563(01)01117-7.
- Fierer N, Jackson RB. The diversity and biogeography of soil bacterial communities. Proceedings of the National Academy of Sciences. 2006;103(3):626-631. Available:https://doi.org/10.1073/pnas.050

Available:https://doi.org/10.10/3/pnas.050 7535103

- 32. Six J, Bossuyt H, Degryze S, Denef K. A history of research on the link between (micro)aggregates, soil biota, and soil organic matter dynamics. Soil and Tillage Research. 2004;79(1):7-31. Available:https://doi.org/10.1016/j.still.2004 .03.008
- Rousk J, Bååth E, Brookes PC, Lauber CL, Lozupone C, Caporaso JG, Knight R, Fierer N. Soil bacterial and fungal communities across a pH gradient in an arable soil. The ISME Journal. 2010;4(10):1340-1351. Avaiable:https://doi.org/10.1038/ismej.201 0.58
- 34. Schimel JP, Schaeffer SM. Microbial control over carbon cycling in soil. Frontiers in Microbiology. 2012;3:348.

Available:https://doi.org/10.3389/fmicb.201 2.00348

- Castro HF, Classen AT, Austin EE, Norby RJ, Schadt CW. Soil microbial community responses to multiple experimental climate change drivers. Applied and Environmental Microbiology. 2010;76(4):999-1007. Available:https://doi.org/10.1128/AEM.028 74-09
- Schimel J, Balser TC, Wallenstein M. Microbial stress-response physiology and its implications for ecosystem function. Ecology. 2007;88(6):1386-1394.
 Available: https://doi.org/10.1800/06.0210

Available: https://doi.org/10.1890/06-0219

- Sheik CS, Beasley WH, Elshahed MS, Zhou X, Luo Y, Krumholz LR. Effect of warming and drought on grassland microbial communities. The ISME Journal. 2011;5(10):1692-1700. Available:https://doi.org/10.1038/ismej.201 1.32
- 38. Jangid K, Williams MA, Franzluebbers AJ, Sanderlin JS, Reeves JH, Jenkins MB, Endale DM, Coleman DC, Whitman WB. Relative impacts of land-use, management intensity and fertilization upon soil community microbial structure in agricultural systems. Soil Biology and Biochemistry. 2008;40(11):2843-2853. Available:https://doi.org/10.1016/j.soilbio.2 008.07.030
- 39. Kulmatiski A, Beard KH. Long-term plant growth legacies overwhelm short-term plant growth effects on soil microbial community structure. Soil Biology and Biochemistry. 2011;43(4):823-830.
- 40. Singh JS, Gupta VK. Soil microbial biomass: A key soil driver in management of ecosystem functioning. Science of the Total Environment. 2018;634:497-500. Available:https://doi.org/10.1016/j.soilbio.2 010.12.018
- 41. Bommarco R, Kleijn D, Potts SG. Ecological intensification: Harnessing ecosystem services for food security. Ecology and Trends in Evolution. 2013;28(4):230-238. Available:https://doi.org/10.1016/j.tree.201 2.10.012
- 42. Bardgett RD, Van Der Putten WH. Belowground biodiversity and ecosystem functioning. Nature. 2014;515(7528):505-511.Available:https://doi.org/10.1038/natur e13855
- 43. Wall DH, Nielsen UN, Six J. Soil biodiversity and human health. Nature. 2015;528(7580):69-76.

Available:https://doi.org/10.1038/nature157 44

- De Vries FT, Thébault E, Liiri M, Birkhofer 44 K, Tsiafouli MA, Bjørnlund L, Jørgensen HB, Brady MV, Christensen S, De Ruiter PC, d'Hertefeldt T, Frouz J, Hedlund K, Hemerik L, Hol WHG, Hotes S, Mortimer SR, Setälä H, Sgardelis SP, Bardgett RD. Soil food web properties explain ecosystem services across European land use systems. Proceedings of the National Academv of Sciences. 2013;110(35):14296-14301. Available:https://doi.org/10.1073/pnas.130 5198110 Falkowski PG, Fenchel T, Delong EF. The 45.
- 45. Falkowski PG, Fenchel T, Delong EF. The microbial engines that drive Earth's biogeochemical cycles. Science. 2008;320(5879):1034-1039. Available:https://doi.org/10.1126/science.1 153213
- Schmidt MWI, Torn MS, Abiven S, Dittmar T, Guggenberger G, Janssens IA, Kleber M, Kögel-Knabner I, Lehmann J, Manning DAC, Nannipieri P, Rasse DP, Weiner S, Trumbore SE. Persistence of soil organic matter as an ecosystem property. Nature. 2011;478(7367):49-56. Available:https://doi.org/10.1038/nature103 86
- 47. Robertson GP, Groffman PM. Nitrogen transformations. In E. A. Paul (Ed.), Soil Microbiology, Ecology and Biochemistry Academic Press. 2015;421-446. Available: https://doi.org/10.1016/B978-0-12-415955-6.00014-1
- 48. Richardson AE, Simpson RJ. Soil microorganisms mediating phosphorus availability. Plant Physiology. 2011;156(3):989-996. Available:https://doi.org/10.1104/pp.111.17 5448
- Philippot L, Raaijmakers JM, Lemanceau P, Van Der Putten WH. Going back to the roots: The microbial ecology of the rhizosphere. Nature Reviews Microbiology. 2013;11(11):789-799. Available:https://doi.org/10.1038/nrmicro31 09
- 50. Bardgett RD, Wardle DA. Abovegroundbelowground linkages: Biotic interactions, ecosystem processes, and global change. Oxford University Press; 2010.
- 51. Wagg C, Bender SF, Widmer F, Van Der Heijden MGA. Soil biodiversity and soil community composition determine ecosystem multifunctionality. Proceedings

of the National Academy of Sciences. 2014;111(14):5266-5270.

Available:https://doi.org/10.1073/pnas.132 0054111

- 52. Yeates GW, Bongers T, De Goede RGM, Freckman DW, Georgieva SS. Feeding habits in soil nematode families and genera—an outline for soil ecologists. Journal of Nematology. 1993;25(3):315-331.
- 53. Ferris H. Contribution of nematodes to the structure and function of the soil food web. Journal of Nematology. 2010;42(1): 63-67.
- 54. Moore JC, McCann K, De Ruiter PC. Modeling trophic pathways, nutrient cycling, and dynamic stability in soils. Pedobiologia. 2005;49(6):499-510. Available:https://doi.org/10.1016/j.pedobi.2 005.05.008
- 55. Wardle DA, Bardgett RD, Klironomos JN, Setälä H, Van Der Putten WH, Wall DH. Ecological linkages between aboveground and belowground biota. Science. 2004;304(5677):1629-1633. Available: https://doi.org/10.1126/science.1094875
- 56. Hunt HW, Wall DH. Modelling the effects of loss of soil biodiversity on ecosystem function. Global Change Biology. 2002;8(1):33-50.
 Available: https://doi.org/10.1046/j.1365-2486.2002.00425.x
- Serna-Chavez HM, Fierer N, Van Bodegom PM. Global drivers and patterns of microbial abundance in soil. Global Ecology and Biogeography. 2013;22(10):1162-1172. Available:https://doi.org/10.1111/geb.1207 0
- Young IM, Crawford JW. Interactions and self-organization in the soil-microbe complex. Science. 2004;304(5677):1634-1637. Available:https://doi.org/10.1126/science.1 097394
- Six J, Bossuyt H, Degryze S, Denef K. A history of research on the link between (micro) aggregates, soil biota, and soil organic matter dynamics. Soil and Tillage Research. 2004;79(1):7-31. Available:https://doi.org/10.1016/j.still.2004 .03.008
- Chau JF, Bagtzoglou AC, Willig MR. The effect of soil texture on richness and diversity of bacterial communities. Environmental Forensics. 2011;12(4):333-341.

Available:https://doi.org/10.1080/15275922 .2011.622348

61. Fierer N, Jackson RB. The diversity and biogeography of soil bacterial communities. Proceedings of the National Academy of Sciences. 2006;103(3): 626-631.

Available:https://doi.org/10.1073/pnas.050 7535103

- Rousk J, Bååth E, Brookes PC, Lauber CL, Lozupone C, Caporaso JG, Knight R, Fierer N. Soil bacterial and fungal communities across a pH gradient in an arable soil. The ISME Journal. 2010;4(10):1340-1351. Available:https://doi.org/10.1038/ismej.201 0.58
- 63. Lauber CL, Hamady M, Knight R, Fierer N. Pyrosequencing-based assessment of soil pH as a predictor of soil bacterial community structure at the continental scale. Applied and Environmental Microbiology. 2009;75(15):5111-5120. Available:https://doi.org/10.1128/AEM.003 35-09
- 64. Rousk Brookes PC, Bååth J, Ε. Contrasting soil pH effects on fungal and growth suggest functional bacterial redundancy in carbon mineralization. Applied and Environmental Microbiology. 2009:75(6):1589-1596. Available:https://doi.org/10.1128/AEM.027 75-08
- 65. Sessitsch A, Weilharter A, Gerzabek MH, Kirchmann H, Kandeler E. Microbial population structures in soil particle size fractions of a long-term fertilizer field experiment. Applied and Environmental Microbiology. 2001;67(9):4215-4224. Available:https://doi.org/10.1128/AEM.67.9 .4215-4224.2001
- 66. Fierer N, Schimel JP, Holden PA. Variations in microbial community composition through two soil depth profiles. Soil Biology and Biochemistry. 2003;35(1):167-176. Available: https://doi.org/10.1016/S0038-0717(02)00251-1
- 67. Schimel JP, Schaeffer SM. Microbial control over carbon cycling in soil. Frontiers in Microbiology. 2012;3:348. Available:https://doi.org/10.3389/fmicb.201 2.00348
- 68. Grandy AS, Neff JC. Molecular C dynamics downstream: The biochemical decomposition sequence and its impact on soil organic matter structure and function.

Science of the Total Environment. 2008;404(2):297-307.

Available:https://doi.org/10.1016/j.scitotenv .2007.11.013

- 69. Fierer N, Strickland MS, Liptzin D, Bradford MA, Cleveland CC. Global patterns in belowground communities. Ecology Letters. 2009;12(11):1238-1249. Available: https://doi.org/10.1111/j.1461-0248.2009.01360.x
- Tedersoo L, Bahram M, Põlme S, Kõljalg U, Yorou NS, Wijesundera R, Villarreal Ruiz L, Vasco-Palacios AM, Thu PQ, Suija A, Smith ME, Sharp C, Saluveer E, Saitta A, Rosas M, Riit T, Ratkowsky D, Pritsch K, Põldmaa K, Abarenkov K. Global diversity and geography of soil fungi. Science. 2014;346(6213):1256688. Available:https://doi.org/10.1126/science.1 256688
- Pietikäinen J, Pettersson M, Bååth E. Comparison of temperature effects on soil respiration and bacterial and fungal growth rates. FEMS Microbiology Ecology. 2005;52(1):49-58. Available:https://doi.org/10.1016/j.femsec.2 004.10.002
- 72. Zhou J, Deng Y, Shen L, Wen C, Yan Q, Ning D, Qin Y, Xue K, Wu L, He Z, Voordeckers JW, Nostrand JDV, Buzzard V, Michaletz ST, Enquist BJ, Weiser MD, Kaspari M, Waide R, Yang Y, Brown JH. Temperature mediates continental-scale diversity of microbes in forest soils. Nature Communications. 2016;7(1):12083.

Available:https://doi.org/10.1038/ncomms1 2083

 Manzoni S, Schimel JP, Porporato A. Responses of soil microbial communities to water stress: Results from a meta-analysis. Ecology. 2012;93(4):930-938.

Available:https://doi.org/10.1890/11-0026.1

74. Maestre FT, Delgado-Baquerizo M, Jeffries TC, Eldridge DJ, Ochoa V, Gozalo B, Quero JL, García-Gómez M, Gallardo A, Ulrich W, Bowker MA, Arredondo T, Barraza-Zepeda C, Bran D, Florentino A, Gaitán J, Gutiérrez JR, Huber-Sannwald E, Jankju M, Singh BK. Increasing aridity reduces soil microbial diversity and abundance in global drylands. Proceedings of the National Academy of Sciences. 2015;112(51):15684-15689. Available:https://doi.org/10.1073/pnas.151

Available:https://doi.org/10.1073/pnas.151 6684112 75. Zhou X, Fornara D, Wasson EA, Wang D, Ren G, Christie P, Jia Z. Effects of 44 years of chronic nitrogen fertilization on the soil nitrifying community of permanent grassland. Soil Biology and Biochemistry. 2015;91:76-83.

Available:https://doi.org/10.1016/j.soilbio.2 015.08.031

- Maestre FT, Quero JL, Gotelli NJ, 76. Escudero A, Ochoa V, Delgado-Baquerizo García-Gómez M. Bowker MA. M. Soliveres S, Escolar C, García-Palacios P, Berdugo M, Valencia E, Gozalo B, Gallardo A, Aguilera L, Arredondo T, Blones J, Boeken B, Zaady E. Plant species richness and ecosystem multifunctionality in global drvlands. Science. 2012;335(6065):214-218. Available:https://doi.org/10.1126/science.1 215442
- Sheik CS, Beasley WH, Elshahed MS, Zhou X, Luo Y, Krumholz LR. Effect of warming and drought on grassland microbial communities. The ISME Journal. 2011;5(10):1692-1700. Available: https://doi.org/10.1038/ismej.2011.32
- Classen AT, Sundqvist MK, Henning JA, Newman GS, Moore JAM, Cregger MA, Moorhead LC, Patterson CM. Direct and indirect effects of climate change on soil microbial and soil microbial-plant interactions: What lies ahead? Ecosphere. 2015;6(8):art130.

Available: https://doi.org/10.1890/ES15-00217.1

- Bardgett RD, Manning P, Morriën E, De Vries FT. Hierarchical responses of plant– soil interactions to climate change: Consequences for the global carbon cycle. Journal of Ecology. 2013;101(2):334-343. Available: https://doi.org/10.1111/1365-2745.12043
- Hueso S, García C, Hernández T. Severe drought conditions modify the microbial community structure, size and activity in amended and unamended soils. Soil Biology and Biochemistry. 2012 Jul 1;50:167-73.
- Classen AT, Sundqvist MK, Henning JA, Newman GS, Moore JAM, Cregger MA, Moorhead LC, Patterson CM. Direct and indirect effects of climate change on soil microbial and soil microbial-plant interactions: What lies ahead? Ecosphere. 2015;6(8):art130. Available:https://doi.org/10.1890/ES15-00 217.1

- Allison SD, Treseder KK. Warming and drying suppress microbial activity and carbon cycling in boreal forest soils. Global Change Biology. 2008;14(12):2898-2909. Available: https://doi.org/10.1111/j.1365-2486.2008.01716.x
- Bradford MA. Thermal adaptation of decomposer communities in warming soils. Frontiers in Microbiology. 2013;4:333. Available:https://doi.org/10.3389/fmicb.201 3.00333
- 84. Luo C, Rodriguez-RLM, Johnston ER, Wu L, Cheng L, Xue K, Tu Q, Deng Y, He Z, Shi JZ, Yuan MM, Sherry RA, Li D, Luo Y, Schuur EAG, Chain P, Tiedje JM, Zhou J, Konstantinidis KT. Soil microbial community responses to a decade of warming as revealed by comparative metagenomics. Applied and Environmental Microbiology. 2014;80(5):1777-1786. Available:https://doi.org/10.1128/AEM.037 12-13
- Blankinship JC, Niklaus PA, Hungate BA. A meta-analysis of responses of soil biota to global change. Oecologia. 2011;165(3):553-565. Available: https://doi.org/10.1007/s00442-

011-1909-0

86. Karhu K, Auffret MD, Dungait JAJ, Hopkins DW, Prosser JI, Singh BK, Subke JA, Wookey PA, Ågren GI, Sebastià MT, Gouriveau F, Bergkvist G, Meir P, Nottingham AT, Salinas N, Hartley IP. Temperature sensitivity of soil respiration rates enhanced by microbial community response. Nature. 2014;513(7516):81-84.

Available:https://doi.org/10.1038/nature136 04

- DeAngelis KM, Pold G, Topçuoğlu BD, Van Diepen LTA, Varney RM, Blanchard JL, Melillo J, Frey SD. Long-term forest soil warming alters microbial communities in temperate forest soils. Frontiers in Microbiology. 2015;6:104. Available:https://doi.org/10.3389/fmicb.201 5.00104
- Feng J, He Z, Wilkin RT, Singh BK, 88. Schramm A. Soil warming induced changes in vegetative and microbial community composition drive shifts in microbial carbon and nutrient cycling potential in Mediterranean-type ecosystems. Science the of Total Environment. 2021;759:143514. Available:https://doi.org/10.1016/j.scitotenv .2020.143514

- Karhu K, Auffret MD, Dungait JAJ, Hopkins DW, Prosser JI, Singh BK, Subke JA, Wookey PA, Ågren GI, Sebastià MT, Gouriveau F, Bergkvist G, Meir P, Nottingham AT, Salinas N, Hartley IP. Temperature sensitivity of soil respiration rates enhanced by microbial community response. Nature. 2014;513(7516):81-84. Available:https://doi.org/10.1038/nature136 04
- 90. Schimel J, Balser TC, Wallenstein M. Microbial stress-response physiology and its implications for ecosystem function. Ecology. 2007;88(6):1386-1394.
 - Available: https://doi.org/10.1890/06-0219
- 91. Manzoni S, Schimel JP, Porporato A. Responses of soil microbial communities to water stress: Results from a metaanalysis. Ecology. 2012;93(4):930-938. Available: https://doi.org/10.1890/11-0026.1
- 92. Canarini A, Kiær LP, Herbst FA, Dijkstra FA. Soil bacterial and fungal mortality components after drought exposure. Soil Biology and Biochemistry. 2021;156:108193. Available:https://doi.org/10.1016/j.soilbio.2 021.108193
- 93. Schimel JP. Life in dry soils: Effects of drought on soil microbial communities and processes. Annual Review of Ecology, Evolution, and Systematics. 2018;49(1):409-432. Available:https://doi.org/10.1146/annurev-ecolsys-110617-062614
- 94. Guo X, Drury CF, Yang X, Reynolds WD, Zhang R. Effects of wetland age on soil respiration and carbon pool transfers in newly constructed wetlands. Soil Biology and Biochemistry. 2014;68:212-221. Available:https://doi.org/10.1016/j.soilbio.2 013.09.031
- 95. Bardgett RD, Manning P, Morriën E, De Vries FT. Hierarchical responses of plant– soil interactions to climate change: Consequences for the global carbon cycle. Journal of Ecology. 2013;101(2):334-343. Available:https://doi.org/10.1111/1365-

2745.12043

96. Compant S, Van Der Heijden MGA, Sessitsch A. Climate change effects on beneficial plant-microorganism interactions. FEMS Microbiology Ecology. 2010;73(2):197-214. Available: https://doi.org/10.1111/j.1574-6941.2010.00900.x

- 97. Bardgett RD, Manning P, Morriën E, De Vries FT. Hierarchical responses of plant– soil interactions to climate change: Consequences for the global carbon cycle. Journal of Ecology. 2013;101(2):334-343. Available: https://doi.org/10.1111/1365-2745.12043
- 98. Compant S, Van Der Heijden MGA, Sessitsch A. Climate change effects on beneficial plant-microorganism interactions. FEMS Microbiology Ecology. 2010;73(2):197-214. Available:https://doi.org/10.1111/j.1574-6941.2010.00900.x
- 99. Geisen S, Bruelheide H, Heidrich L, Karlushok O, Maraun M, Schüßler A. Changes in soil fungal communities acting as potential drivers of soil structural dynamics after experimental drought in a temperate beech forest. FEMS Microbiology Ecology. 2021;97(2):fiab011. Available:https://doi.org/10.1093/femsec/fia b011
- 100. Newbold T, Hudson LN, Arnell AP, Contu S, De Palma A, Ferrier S, Hill SLL, Hoskins AJ, Lysenko I, Phillips HRP, Burton VJ, Chng CWT, Emerson S, Gao D, Pask-Hale G, Hutton J, Jung M, Sanchez-Ortiz K, Simmons BI, Purvis A. Has land use pushed terrestrial biodiversity beyond the planetary boundary? A global assessment. Science. 2016;353(6296):288-291. Available:https://doi.org/10.1126/science.a af2201
- 101. Jangid K, Williams MA, Franzluebbers AJ, Sanderlin JS, Reeves JH, Jenkins MB, Endale DM, Coleman DC, Whitman WB. Relative impacts of land-use, management intensity and fertilization upon soil microbial community structure in agricultural systems. Soil Biology and Biochemistry. 2008;40(11):2843-2853. Available:https://doi.org/10.1016/j.soilbio.2 008.07.030
- 102. Tripathi BM, Strickland MS, Edwards EJ, Tebbe CC, Grayston SJ. Functional soil genomic responses to agricultural land-use change across two climatically distinct regions. Molecular Ecology. 2021;30(5):1278-1293. Available:https://doi.org/10.1111/mec.1580 5
- 103. Foley JA, DeFries R, Asner GP, Barford C, Bonan G, Carpenter SR, Chapin FS, Coe MT, Daily GC, Gibbs HK, Helkowski JH, Holloway T, Howard EA, Kucharik CJ, Monfreda C, Patz JA, Prentice IC,

Ramankutty N, Snyder PK. Global consequences of land use. Science. 2005;309(5734):570-574. Available:https://doi.org/10.1126/science.1 111772

104. De Souza RC, Feng J, Boguzas DS, Russell BD, Klatt S, Tiedje JM, Buckley DH, Wardle DA. Soil microbiome shifts after land-use change are driven by plant community and soil properties. Nature Communications. 2021;12(1): 2959.

Available: https://doi.org/10.1038/s41467-021-23113-3

- 105. Navarro-Noya YE, Gómez-Acata S, Montoya-Ciriaco N, Rojas-Valdez A, Suárez-Arriaga MC, Valenzuela-Encinas C, Jiménez-Bueno N, Verhulst N, Govaerts B, Dendooven L. Relative impacts of tillage, residue management and croprotation on soil bacterial communities in a semi-arid agroecosystem. Soil Biology and Biochemistry. 2013;65:86-95. Available:https://doi.org/10.1016/j.soilbio.2
- 013.05.009
 106. Rodrigues JLM, Pellizari VH, Mueller R, Baek K, Jesus E Da C, Paula FS, Mirza B, Hamaoui GS, Tsai SM, Feigl B, Tiedje JM, Bohannan BJM, Nüsslein K. Conversion of the Amazon rainforest to agriculture results in biotic homogenization of soil bacterial communities. Proceedings of the National Academy of Sciences. 2013;110(3):988-993.

Available:https://doi.org/10.1073/pnas.122 0608110

- 107. Trivedi P, Delgado-Baquerizo M, Anderson IC, Singh BK. Response of soil properties and soil microbial communities to agriculture: Implications for primary productivity and soil health indicators. Frontiers in Plant Science. 2016;7:990. Available:https://doi.org/10.3389/fpls.2016. 00990
- 108. Kuffner M, Hai B, Rattei T, Melodelima C, Schloter M, Zechmeister-Boltenstern S, Jandl R, Schindlbacher A, Sessitsch A. Effects of season and experimental warming on the bacterial community in a temperate mountain forest soil assessed by 16S RRNA gene pyrosequencing. FEMS Microbiology Ecology. 2012;82 (3):551-562. Available:https://doi.org/10.1111/j.1574-

Available:https://doi.org/10.1111/j.1574 6941.2012.01420.x

109. Bünemann EK, Schwenke GD, Van Zwieten L. Impact of agricultural inputs on

soil organisms—A review. Soil Research. 2006;44(4):379-406.

Available: https://doi.org/10.1071/SR05125

- 110. Yang F, Zhang Q, Wang S, Xu M, Qian W, Li J, Jin H, Ye Z, Zhou J. Imbalance of the soil diazotrophic community is linked to prairie soil nitrogen limitation caused by long-term nitrogen deposition. Soil Biology and Biochemistry. 2020;146:107823. Available:https://doi.org/10.1016/j.soilbio.2 020.107823
- 111. Nicol GW, Leininger S, Schleper C, Prosser JI. The influence of soil pH on the diversity, abundance and transcriptional activity of ammonia oxidizing archaea and bacteria. Environmental Microbiology. 2008;10(11):2966-2978. Available: https://doi.org/10.1111/j.1462-2920.2008.01701.x
- 112. Cycon M, Piotrowska-Seget Z, Kozdroj J, Zmysłowska A. Effect of synthetic and natural plant protection compounds on the structure of soil microbiome in long-term field experiments. Applied Soil Ecology. 2022;175:104487. Available:https://doi.org/10.1016/j.apsoil.20 22.104487
- 113. Seghers D, Siciliano SD, Top EM, Verstraete W. Combined effect of fertilizer herbicide applications on and the abundance. community structure and performance of the soil methanotrophic community. Soil Biology and Biochemistry. 2005;37(2):187-193. Available:https://doi.org/10.1016/j.soilbio.2 004.07.019
- 114. Puri AK, Percival Zhang SP. Mechanisms of microbial functional dynamics with respect to soil environmental factors. Frontiers in Microbiology. 2018;9:3232. Available:https://doi.org/10.3389/fmicb.201 8.03232
- 115. Yan B, Li J, Xiao N, Qi Y, Fu G, Liu G, Qin M. Urban-biased distribution of disruptive green technologies from 1988 to 2015. Environmental Science and Technology. 2016;50(22):12820-12827. Available:https://doi.org/10.1021/acs.est.6b 03537
- 116. Setälä H, Huhta V. Soil fauna increase Betula pendula growth: Laboratory experiments with coniferous forest floor. Ecology. 1991;72(2):665-671. Available: https://doi.org/10.2307/2937208
- 117. Ramirez KS, Lauber CL, Knight R, Bradford MA, Fierer N. Consistent effects of nitrogen fertilization on soil

bacterial communities in contrasting systems. Ecology. 2010;91(12):3463-3470. Available:https://doi.org/10.1890/10-0426.1

- 118. Deng Y, Jiang YH, Yang Y, He Z, Luo F, Zhou J. Molecular ecological network analyses. BMC Bioinformatics. 2012;13 (1):113. Available:https://doi.org/10.1186/1471-2105-13-113
- 119. Hawkes CV, Kivlin SN, Rocca JD, Huguet V, Thomsen MA, Suttle KB. Fungal community responses to precipitation. Global Change Biology. 2011;17(4):1637-1645.

Available:https://doi.org/10.1111/j.1365-2486.2010.02327.x

- Allison SD, Martiny JBH. Resistance, resilience, and redundancy in microbial communities. Proceedings of the National Academy of Sciences. 2008;105(Supplement 1):11512-11519. Available:https://doi.org/10.1073/pnas.080 1925105
- 121. Meaden S, Metcalf CJE, Koskella B. Organismal and ecological mechanisms of microbial community stability in natural environments. BioRxiv. 2016;086711. Available: https://doi.org/10.1101/086711
- 122. Santos H, Da Costa MS, Romero FM. Osmotic stress adaptative mechanisms in microorganisms. In T. Satyanarayana S Das, B. Johri (Eds.), Microbial diversity in ecosystem sustainability and biotechnological applications: Volume 1: Microbial Diversity in Normal and Extreme Environments Springer Singapore. 2019;339-382. Available:https://doi.org/10.1007/978-981-13-8315-1_13
- 123. Trevors JT. Bacterial gene technology and transfer in the environment. In R. V. Miller (Ed.), Environmental Renaissance Springer. 1996;261-276. Available:https://doi.org/10.1007/978-3-642-60450-1_19
- 124. Ogawa N, DeRisi J, Brown PO. New components of a system for phosphate accumulation and polyphosphate metabolism in Saccharomyces cerevisiae revealed by genomic expression analysis. Molecular Biology of the Cell. 2000;11(12):4309-4321. Available:https://doi.org/10.1091/mbc.11.1 2.4309
- 125. Heidorn T, Camsund D, Huang HH, Lindberg P, Oliveira P, Stensjö K, Lindblad P, Lindberg P. Synthetic biology in

cvanobacteria: Transcriptional aene circuits for in situ production and monitoring of biochemicals. In Pirrung (Ed.), V. Methods C. in Enzymology Academic Press. 2011;497: 539-563.

Available: https://doi.org/10.1016/B978-0-12-385075-1.00024-X

- 126. Schimel J, Balser TC, Wallenstein M. Microbial stress-response physiology and its implications for ecosystem function. Ecology. 2007;88(6):1386-1394. Available: https://doi.org/10.1890/06-0219
- 127. Gougoulias C, Clark JM, Shaw LJ. The role of soil microbes in the global carbon cycle: Tracking the below-ground microbial processing of plant-derived carbon for manipulating carbon dynamics in agricultural systems. Journal of the Science of Food and Aariculture. 2014;94(12):2362-2371. Available: https://doi.org/10.1002/jsfa.6577
- 128. Haferburg G, Kothe E. Microbes and metals: Interactions in the environment. Journal of Basic Microbiology. 2007;47(6):453-467. Available:https://doi.org/10.1002/jobm.200 700279
- 129. Glassman SI, Weihe C, Li J, Albright MBN, Looby CI, Martiny AC, Treseder KK, Allison SD, Martiny JBH. Decomposition responses to climate depend on microbial community composition. Proceedings of the National Academy of Sciences. 2018;115(47):11994-11999. Available:https://doi.org/10.1073/pnas.181 1269115
- 130. Delgado-Baquerizo M, Giaramida L, Reich PB, Khachane AN, Hamonts K, Edwards C, Lawton LA, Singh BK. Lack of functional redundancy in the relationship between microbial diversity and ecosystem functioning. Journal Ecology. of 2016;104(4):936-946. https://doi.org/10.1111/1365-Available: 2745.12585
- 131. Haferburg G, Kothe E. Microbes and metals: Interactions in the environment. Journal of Basic Microbiology. 2007;47(6):453-467. Available:https://doi.org/10.1002/jobm.200 700279
- 132. Acosta-Martínez V, Dowd SE, Bell CW, Lascano R, Booker JD, Zobeck TM, Upchurch DR. Microbial community composition as affected by dryland cropping systems and tillage in a

semiarid sandy soil. Diversity. 2010;2(6): 910-931.

Available:https://doi.org/10.3390/d2060910

- 133. Martiny JBH, Jones SE, Lennon JT, Martiny AC. Microbiomes in light of traits: A phylogenetic perspective. Science. 2015;350(6261):aac9323. Available:https://doi.org/10.1126/science.a ac9323
- 134. Locey KJ, Lennon JT. Scaling laws predict global microbial diversity. Proceedings of the National Academy of Sciences. 2016;113(21):5970-5975. Available:https://doi.org/10.1073/pnas.152 1291113
- 135. Riah-Anglet W, Trinsoutrot-Gattin I, Nesme X, Quénéhervé P. Impact of heat treatment used in soil disinfestations on soil microbial communities and functional resilience based on soil microcosms. Applied Soil Ecology. 2021;162:103896. Available:https://doi.org/10.1016/j.apsoil.20 21.103896
- 136. De Vries FT, Griffiths RI, Knight CG, Hawkins NJ, Malik AA. Disruption of dynamics in soil temporal fungal communities exposed to heat Biology disturbances. Soil and Biochemistry. 2020;144:107759. Available:https://doi.org/10.1016/j.soilbio.2 020.107759
- 137. Wall DH, Nielsen UN, Six J. Soil biodiversity and human health. Nature. 2015;528(7580):69-76. Available:

https://doi.org/10.1038/nature15744

138. Bardgett RD, Van Der Putten WH. Belowground biodiversity and ecosystem functioning. Nature. 2014;515(7528):505-511. Available:https://doi.org/10.1038/nature138

55

- Delgado-Baquerizo M, Guerra CA, Cano-Díaz C, Egidi E, Wang JT, Eisenhauer N, Singh BK, Maestre FT. The proportion of soil-borne pathogens increases with warming at the global scale. Nature Climate Change. 2020;10(6):550-554. Available: https://doi.org/10.1038/s41558-020-0759-3
- 140. Van Der Heijden MGA, Bardgett RD, Van Straalen NM. The unseen majority: Soil microbes as drivers of plant diversity and productivity in terrestrial ecosystems. Ecology Letters. 2008;11(3):296-310. Available: https://doi.org/10.1111/j.1461-0248.2007.01139.x

- 141. Falkowski PG, Fenchel T, Delong EF. The microbial engines that drive Earth's biogeochemical cycles. Science. 2008;320(5879):1034-1039. Available:https://doi.org/10.1126/science.1 153213
- 142. Wagg C, Schüβler A, Shahbaz M, Bahn M, Delgado-Baquerizo M, Goslee S, Moore J, Zavalloni C, Wardle DA, Feliziani A. Disturbing soil organic matter alters terrestrial ecosystem functions. Global Change Biology. 2022;28(5):1705-1720. Available:https://doi.org/10.1111/gcb.1609 9
- 143. Walker TWN, Kaiser C, Strasser F, Herbold CW, Leblans NIW, Woebken D, Janssens IA, Sigurdsson BD, Richter A. Microbial temperature sensitivity and biomass change explain soil carbon loss with warming. Nature Climate Change. 2018;8(10):885-889. Available: https://doi.org/10.1038/s41558-018-0259-x
- 144. Allison SD, Wallenstein MD, Bradford MA. Soil-carbon response to warming dependent on microbial physiology. Nature Geoscience. 2010;3(5):336-340.

Available: https://doi.org/10.1038/ngeo846

145. De Vries FT, Griffiths RI, Bailey M, Craig H, Girlanda M, Gweon HS, Hallin S, Kaisermann A, Keith AM, Kretzschmar M, Lemanceau P, Lumini E, Mason KE, Oliver A, Ostle N, Prosser JI, Thion C, Thomson B, Bardgett RD. Soil bacterial networks are less stable under drought than fungal networks. Nature Communications. 2018;9(1):3033. Available: https://doi.org/10.1038/s41467-

018-05516-7 146. Wagg C, Bender SF, Widmer F, Van Der Heijden MGA. Soil biodiversity and soil

- Heijden MGA. Soil biodiversity and soil community composition determine ecosystem multifunctionality. Proceedings of the National Academy of Sciences. 2014;111(14):5266-5270. Available:https://doi.org/10.1073/pnas.132 0054111
- 147. Bardgett R, Van Der Putten WH. Soil microbial diversity and ecosystem functioning. In G. Wall (Ed.), Soil Ecology and Ecosystem Services. Oxford University Press. 2014;237-251. Available:https://doi.org/10.1093/acprof:os o/9780199575923.003.0016
- 148. Berendsen RL, Pieterse CMJ, Bakker PAHM. The rhizosphere microbiome and

plant health. Trends in Plant Science. 2012;17(8):478-486.

Available:https://doi.org/10.1016/j.tplants.2 012.04.001

149. Berg G, Smalla K. Plant species and soil type cooperatively shape the structure and function of microbial communities in the rhizosphere. FEMS Microbiology Ecology. 2009;68(1):1-13.

Available: https://doi.org/10.1111/j.1574-6941.2009.00654.x

150. Mendes R, Garbeva P, Raaijmakers JM. The rhizosphere microbiome: Significance of plant beneficial, plant pathogenic, and human pathogenic microorganisms. FEMS Microbiology Reviews. 2013;37(5):634-663.

Available:https://doi.org/10.1111/1574-6976.12028

- 151. Schardl CL, Craven KD, Speight MR, Mahmood T, Istifadah N, McGee PA. An intraspecific fungal mutualism facilitated by intraspecific bacterial mutualism. Symbiosis. 2007;43(3):107-111.
- 152. Mahmood T, Aziz I, Samiya N, Mohsan A. Phytochemical estimation and virological assay of Ephedra alata (alata) growing in Pakistan. Recent Trends in Biochemistry and Biotechnology. 2011; 1(4):37-46.
- 153. Griffiths BS, Philippot L. Insights into the resistance and resilience of the soil microbial community. FEMS Microbiology Reviews. 2013;37(2):112-129. Available:https://doi.org/10.1111/j.1574-

Available:https://doi.org/10.1111/j.1574-6976.2012.00343.x

154. De Vries FT, Griffiths RI, Bailey M, Craig H, Girlanda M, Gweon HS, Hallin S, Kaisermann A, Keith AM, Kretzschmar M, Lemanceau P, Lumini E, Mason KE, Oliver A, Ostle N, Prosser JI, Thion C, Thomson B, Bardgett RD. Soil bacterial networks are less stable under drought than fungal networks. Nature Communications. 2018;9(1):3033.

Available:https://doi.org/10.1038/s41467-018-05516-7

155. Krause S, le Roux X, Niklaus PA, Van Bodegom PM, Lennon JT, Bertilsson S, Grossart HP, Philippot L, Bodelier PLE. Trait-based approaches for understanding microbial biodiversity and ecosystem functioning. Frontiers in Microbiology. 2014;5:251.

Available:https://doi.org/10.3389/fmicb.201 4.00251

- 156. Wall DH, Nielsen UN, Six J. Soil biodiversity and human health. Nature. 2015;528(7580):69-76. Available:https://doi.org/10.1038/nature157 44
- Lal R. Soil carbon sequestration impacts on global climate change and food security. Science. 2004;304(5677):1623-1627. Available:https://doi.org/10.1126/science.1 097396
- 158. Singh BK, Munro S, Reid E, Ord B, Potts JM, Paterson E, Millard P. Investigating microbial community structure in soils by physiological, biochemical and molecular fingerprinting methods. European Journal of Soil Science. 2006;57(1):72-82. Available:https://doi.org/10.1111/j.1365-2389.2006.00760.x
- 159. Dodds WK, Chapin FS, Felton AJ, Fox SD, Hart SC, Kaye JP, Knops JMH, Palmer MA, Perakis SS, Pett-Ridge J, Walker LR, Smith WK, Webster JR, Zhang J. The soil data life cycle in research: Where do we start? Ecosphere. 2021;12(4):e03470. Available:https://doi.org/10.1002/ecs2.347 0
- Doran JW, Zeiss MR. Soil health and sustainability: Managing the biotic component of soil quality. Applied Soil Ecology. 2000;15(1):3-11. Available:https://doi.org/10.1016/S0929-1393(00)00067-6
- Vukicevich E, Lowery T, Bowen P, Úrbez-Torres JR, Hart M. Cover crops to increase soil microbial diversity and mitigate decline in perennial agriculture. A review. Agronomy for Sustainable Development. 2016;36(3):48. Available:https://doi.org/10.1007/s13593-

016-0385-7

- 162. Jacoby R, Peukert M, Succurro A, Koprivova A, Kopriva S. The role of soil microorganisms in plant mineral nutrition— Current knowledge and future directions. Frontiers in Plant Science. 2017;8:1617. Available:https://doi.org/10.3389/fpls.2017. 01617
- Berruti A, Lumini E, Balestrini R, Bianciotto V. Arbuscular mycorrhizal fungi as natural biofertilizers: Let's benefit from past successes. Frontiers in Microbiology. 2016;6:1559. Available:https://doi.org/10.3389/fmicb.201 5.01559
- 164. Jian H, Lu X, Zhai C, Gu D, Li F, Wang F, Gu S. Effects of the biocontrol bacteria

Bacillus velezensis GB03 and bio-organic communities fertilizer on bacterial associated with the rhizosphere of watermelon root. Scientific Reports. 2021;11(1):7731. Available:https://doi.org/10.1038/s41598-

021-87 052-5

- 165. Lori M, Symnaczik S, Mäder P, De Deyn G, Gattinger A. Organic farming enhances soil microbial abundance and activity—A meta-analysis and meta-regression. Plos One. 2017;12(7):e0180442. Available:https://doi.org/10.1371/journal.po ne.0180442
- 166. Jose S. Agroforestry for ecosystem services and environmental benefits: An overview. Agroforestry Systems. 2009;76(1):1-10. Available:https://doi.org/10.1007/s10457-009-9229-7
- 167. Lehman RM, Cambardella CA, Stott DE, Acosta-Martinez V, Manter DK, Buyer JS, Maul JE, Smith JL, Collins HP, Halvorson JJ, Kremer R J, Lundgren JG, Ducey TF, Jin VL, Karlen DL. Understanding and enhancing soil biological health: The solution for reversing soil degradation. Sustainability. 2015;7(1):988-1027. Available:https://doi.org/10.3390/su701098 8
- 168. Pulleman M, Creamer R, Hamer U, Helder J, Pelosi C, Pérès G, Rutgers M. Soil biodiversity, biological indicators and soil ecosystem services—An overview of European approaches. Current Opinion in Environmental Sustainability. 2012;4(5):529-538. Available:https://doi.org/10.1016/j.cosust.2 012.10.009
 169. Doran JW, Zeiss MR, Soil health and
- 169. Doran JW, Zeiss MR. Soil health and sustainability: Managing the biotic component of soil quality. Applied Soil Ecology. 2000;15(1):3-11. Available:https://doi.org/10.1016/S0929-1393(00)00067-6
- 170. Li F, Chen L, Zhang J, Aded Akhter D, Li B. Bioindicators and biological analyses to evaluate soil health. Biological Indicators of Soil Health. 2021;183-215. Available:https://doi.org/10.1016/B978-0-12-819189-2.00007-4
- 171. Schulz S, Brankatschk R, Dümig A, Kögel-Knabner I, Schloter M, Zeye J. The role of microorganisms at different stages of ecosystem development for soil formation. Biogeosciences. 2013;10(6): 3983-3996.

Available: https://doi.org/10.5194/bg-10-3983-2013

- 172. Karhu K, Auffret MD, Dungait JAJ, Hopkins DW, Prosser JI, Singh BK, Subke JA, Wookey PA, Ågren GI, Sebastià MT, Gouriveau F, Bergkvist G, Meir P, Nottingham AT, Salinas N, Hartley IP. Temperature sensitivity of soil respiration rates enhanced by microbial community response. Nature. 2014;513(7516):81-84. Available:https://doi.org/10.1038/nature136 04
- 173. Malik AA, Chowdhury S, Schlager V, Oliver A, Puissant J, Vazquez PGM, Jehmlich N, Von Bergen M, Griffiths RI, Gleixner G. Soil fungal: Bacterial ratios are linked to altered carbon cycling. Frontiers in Microbiology. 2016;7:1247. Available:https://doi.org/10.3389/fmicb.201 6.01247
- 174. Carini P, Marsden PJ, Leff JW, Morgan EE, Strickland MS, Fierer N. Relic DNA is abundant in soil and obscures estimates of soil microbial diversity. Nature Microbiology. 2016;2(3):16242. Available:https://doi.org/10.1038/nmicrobiol .2016.242
- 175. Schimel JP, Schaeffer SM. Microbial control over carbon cycling in soil. Frontiers in Microbiology. 2012;3:348. Available: https://doi.org/10.3389/fmicb.2012.00348
- 176. Keeler BL, Gourevitch JD, Polasky S, Isbell F, Tessum CW, Hill JD, Marshall JD. The social costs of nitrogen. Science Advances. 2016;2(10):e1600219. Available:https://doi.org/10.1126/sciadv.16 00219
- 177. Rocca JD, Simonin M, Blaszczak JR, Ernakovich JG, Gibbons SM, Midani FS, Washburne AD. The microbiome stress project: Toward a global meta-analysis of environmental stressors and their effects on microbial communities. Frontiers in Microbiology. 2020;11:555701. Available:https://doi.org/10.3389/fmicb.202 0.555701
- 178. Dubey A, Malla MA, Khan F, Chowdhary K, Yadav S, Kumar A, Khare S, Khan ML. Soil microbiome: A key player for conservation of soil health under changing climate. Biodiversity and Conservation. 2019;28(8-9):2405-2429. Available:https://doi.org/10.1007/s10531-019-01760-5
- 179. Singh BK, Bardgett RD, Smith P, Reay DS. Microorganisms and climate change:

Terrestrial feedbacks and mitigation options. Nature Reviews Microbiology. 2010;8(11):779-790.

Available:https://doi.org/10.1038/nrmicro24 39

- 180. De Hollander M. Niches and networks: Explaining the cell-level distributions of genetic, metabolic, and regulatory networks in ecological communities. Frontiers in Microbiology. 2017;8:2383. Available:https://doi.org/10.3389/fmicb.201 7.02383
- 181. Widder S, Allen RJ, Pfeiffer T, Curtis TP, Wiuf C, Sloan WT, Cordero OX, Brown SP, Momeni B, Shou W, Kettle H, Flint HJ, Haas AF, Laroche B, Kreft JU, Rainey PB, Freilich S, Schuster S, Milferstedt K, Soyer OS. Challenges in microbial ecology: Building predictive understanding of community function and dynamics. The ISME Journal. 2016;10(11):2557-2568. Available:https://doi.org/10.1038/ismej.201 6.45
- 182. Wieder WR, Bonan GB, Allison SD. Global soil carbon projections are improved by modelling microbial processes. Nature Climate Change. 2013;3(10):909-912.

Available:https://doi.org/10.1038/nclimate1 951

- 183. Crowther TW, Todd-Brown KEO, Rowe CW, Wieder WR, Carey JC, Machmuller MB, Snoek BL, Fang S, Zhou G, Allison SD, Blair JM, Bridgham SD, Burton AJ, Carrillo Y, Reich PB, Clark JS, Classen AT, Dijkstra FA, Elberling B, Bradford MA. Quantifying global soil carbon losses in response to warming. Nature. 2016;540(7631):104-108. Available:https://doi.org/10.1038/nature201 50
- 184. Treseder KK, Balser TC, Bradford MA, Brodie EL, Dubinsky EA, Eviner VT, Hofmockel KS, Lennon JT, Levine UY, MacGregor BJ, Pett-Ridge J, Waldrop MP. Integrating microbial ecology into ecosystem models: Challenges and priorities. Biogeochemistry. 2012;109(1-3):7-18. Available:https://doi.org/10.1007/s10533-
- 011-9636-5 185. Bradford MA, McCulley RL, Crowther TW, Oldfield EE, Wood SA, Fierer N. Crossbiome patterns in soil microbial respiration predictable from evolutionary theory on thermal adaptation. Nature Ecology and Evolution. 2019;3(2):223-231.

Available:https://doi.org/10.1038/s41559-018-0771-4

- 186. Wieder WR, Grandy AS, Kallenbach CM, Bonan GB. Integrating microbial physiology and physio-chemical principles in soils with the MIcrobial-MIneral Carbon Stabilization (MIMICS) model. Biogeosciences. 2014;11(14):3899-3917. Available:https://doi.org/10.5194/bg-11-3899-2014
- 187. Louis BP, Maron PA, Menasseri-Aubry S, Sarr A, Lévêque J, Mathieu O, Jolivet C, Leterme P, Viaud V. Microbial diversity indexes can explain soil carbon dynamics as a function of carbon source. Plos One. 2016;11(8):e0161251. Available:https://doi.org/10.1371/journal.po ne.0161251
- 188. Graham EB, Knelman JE, Schindlbacher A. Siciliano S. Breulmann M. Yannarell A. Beman JM, Abell G, Philippot L, Prosser J, Foulquier A, Yuste JC, Glanville HC, Jones DL, Angel R, Salminen J, Newton RJ, Bürgmann H, Ingram LJ, Nemergut DR. Microbes as engines of ecosystem function: When does community structure enhance predictions of ecosystem processes? Frontiers in Microbiology. 2016;7:214. Available:

https://doi.org/10.3389/fmicb.2016.00214

189. Wang G, Post WM, Mayes MA. Development of microbial-enzymemediated decomposition model parameters through steady-state and dynamic analyses. Ecological Applications. 2013;23(1):255-272.

Available:https://doi.org/10.1890/12-0681.1

- 190. Leff JW, Jones SE, Prober SM, Barberán A, Borer ET, Firn JL, Harpole WS, Hobbie SE, Hofmockel KS, Knops JMH, McCulley RL, La Pierre K, Risch AC, Seabloom EW, Schütz M, Steenbock C, Stevens CJ, Fierer N. Consistent responses of soil microbial communities to elevated nutrient inputs in grasslands across the globe. Proceedings of the National Academy of Sciences. 2015;112(35):10967-10972. Available:https://doi.org/10.1073/pnas.150 8382112
- Peay KG, Baraloto C, Fine PVA. Strong coupling of plant and fungal community structure across western Amazonian rainforests. The ISME Journal. 2013;7(9):1852-1861. Available:https://doi.org/10.1038/ismej.201 3.66

- 192. Hartmann M, Frey B, Mayer J, Mäder P, Widmer F. Distinct soil microbial diversity under long-term organic and conventional farming. The ISME Journal. 2015;9(5):1177-1194. Available:https://doi.org/10.1038/ismej.201 4.210
- 193. Zhalnina K, Dias R, De Quadros PD, Davis-Richardson A, Camargo FAO, Clark IM, McGrath SP, Hirsch PR, Triplett EW. Soil pH determines microbial diversity and composition in the park grass experiment. Microbial Ecology. 2015;69(2):395-406. Available:https://doi.org/10.1007/s00248-014-0530-2
- 194. Verbruggen E, Van Der Heijden MGA, Rillig MC, Kiers ET. Mycorrhizal fungal establishment in agricultural soils: Factors determining inoculation success. New Phytologist. 2013;197(4):1104-1109. Available:https://doi.org/10.1111/j.1469-8137.2012.04348.x
- 195. DeAngelis KM, Pold G, Topçuoğlu BD, Van Diepen LTA, Varney RM, Blanchard JL, Melillo J, Frey SD. Long-term forest soil warming alters microbial communities in temperate forest soils. Frontiers in Microbiology. 2015;6:104. Available:

https://doi.org/10.3389/fmicb.2015.00104

- 196. Zhou J, Xue K, Xie J, Deng Y, Wu L, Cheng X, Fei S, Deng S, He Z, Van Nostrand JD, Luo Y. Microbial mediation of carbon-cycle feedbacks to climate warming. Nature Climate Change. 2012;2(2):106-110. Available:https://doi.org/10.1038/nclimate1 331
- 197. Trivedi P, Anderson IC, Singh BK. Microbial modulators of soil carbon storage: Integrating genomic and metabolic knowledge for global prediction. Trends in Microbiology. 2013;21(12):641-651.

Available:https://doi.org/10.1016/j.tim.2013 .09.005

- 198. Frey SD, Knorr M, Parrent JL, Simpson RT. Chronic nitrogen enrichment affects the structure and function of the soil microbial community in temperate hardwood and pine forests. Forest Ecology and Management. 2004;196(1):159-171. Available:https://doi.org/10.1016/j.foreco.2 004.03.018
- 199. Bardgett RD, Bowman WD, Kaufmann R, Schmidt SK. A temporal approach to linking aboveground and belowground

ecology. Trends in Ecology and Evolution. 2005;20(11):634-641. Available:https://doi.org/10.1016/j.tree.200

5.08.005

- 200. Orwin KH, Buckland SM, Johnson D, Turner BL, Smart S, Oakley S, Bardgett RD. Linkages of plant traits to soil properties and the functioning of temperate grassland. Journal of Ecology. 2010;98(5):1074-1083. Available:https://doi.org/10.1111/j.1365-2745.2010.01679.x
- 201. Nielsen UN, Ayres E, Wall DH, Bardgett RD. Soil biodiversity and carbon cycling: A review and synthesis of studies examining diversity-function relationships. European Journal of Soil Science. 2011;62(1):105-116. Available:https://doi.org/10.1111/j.1365-

2389.2010.01314.x

- 202. Yao H, Gao Y, Nicol GW, Campbell CD, Prosser JI, Zhang L, Han W, Singh BK. Links between ammonia oxidizer community structure, abundance, and nitrification potential in acidic soils. Applied and Environmental Microbiology. 2011;77(13):4618-4625. Available:https://doi.org/10.1128/AEM.001 36-11
- 203. Mendes R, Garbeva P, Raaijmakers JM. The rhizosphere microbiome: Significance of plant beneficial, plant pathogenic, and human pathogenic microorganisms. FEMS Microbiology Reviews. 2013;37(5):634-663.

Available:https://doi.org/10.1111/1574-6976.12028

- 204. Kumar U, Nayak AK, Shahid M, Gupta VVSR, Panneerselvam P, Mohanty S, Kavirai M. Kumar A. Chatteriee D. Lal B. Gautam P, Tripathi R, Panda BB. Continuous application of inorganic and organic fertilizers over 47 years in paddy bacterial soil alters the community structure and its influence on rice production. Agriculture, Ecosystems and Environment. 2018;262:65-75. Available:https://doi.org/10.1016/j.agee.20 18.04.016
- 205. Hirt MR, Grimm V, Li Y, Rall BC, Rosenbaum B, Brose U. Bridging scales: Allometric random walks link movement and biodiversity research. Trends in Ecology and Evolution. 2018;33(9):701-712.

Available:https://doi.org/10.1016/j.tree.201 8.07.003

- 206. Philippot L, Čuhel J, Saby NPA, Chèneby D, Chronáková A, Bru D, Arrouays D, Martin-Laurent F, Šimek M. Mapping field-scale spatial patterns of size and activity of the denitrifier community. Environmental Microbiology. 2009;11(6):1518-1526. Available: https://doi.org/10.1111/j.1462-2920.2009.01879.x
- 207. Fierer N, Strickland MS, Liptzin D, Bradford MA, Cleveland CC. Global patterns in belowground communities. Ecology Letters. 2009;12(11):1238-1249. Available:https://doi.org/10.1111/j.1461-0248.2009.01360.x
- 208. Lehmann J, Rillig MC, Thies J, Masiello CA, Hockaday WC, Crowley D. Biochar effects on soil biota – A review. Soil Biology and Biochemistry. 2011;43(9):1812-1836. Available:https://doi.org/10.1016/j.soilbio.2 011.04.022
- 209. Bailey VL, Fansler SJ, Stegen JC, McCue LA. Linking microbial community structure to β-glucosidic function in soil aggregates. The ISME Journal. 2013;7(10):2044-2053. Available:https://doi.org/10.1038/ismej.201 3.87
- 210. Cheng L, Booker FL, Tu C, Burkey KO, Zhou L, Shew HD, Rufty TW, Hu S. Arbuscular mycorrhizal fungi increase organic carbon decomposition under elevated CO2. Science. 2012;337(6098):1084-1087. Available:https://doi.org/10.1126/science.1 224304
- 211. De Vries FT, Shade A. Controls on soil microbial community stability under climate change. Frontiers in Microbiology. 2013;4:265. Available:https://doi.org/10.3389/fmicb.201 3.00265
- Lau JA, Lennon JT. Rapid responses of soil microorganisms improve plant fitness in novel environments. Proceedings of the National Academy of Sciences. 2012;109(35):14058-14062. Available:https://doi.org/10.1073/pnas.120 2319109
- 213. Drijber RA, Doran JW, Parkhurst AM, Lyon DJ. Changes in soil microbial community structure with tillage under long-term wheat-fallow management. Soil Biology and Biochemistry. 2000;32(10):1419-1430. Available:https://doi.org/10.1016/S0038-0717(00)00060-2
- 214. Hoppe B, Kahl T, Karasch P, Wubet T, Bauhus J, Buscot F, Krüger D. Network

analysis reveals ecological links between N-fixing bacteria and wood-decaying fungi. Plos One. 2014;9(2):e88141. Available:https://doi.org/10.1371/journal.po

Available:https://doi.org/10.1371/journal.po ne.0088141

215. Eilers KG, Debenport S, Anderson S, Fierer N. Digging deeper to find unique microbial communities: The strong effect of depth on the structure of bacterial and archaeal communities in soil. Soil Biology and Biochemistry. 2012;50:58-65.

Available:https://doi.org/10.1016/j.soilbio.2 012.03.011

216. Saison C, Degrange V, Oliver R, Millard P, Commeaux C, Montange D, Le Roux X. Alteration and resilience of the soil microbial community following compost amendment: Effects of compost level and compost-borne microbial community. Environmental Microbiology. 2006;8(2): 247-257. Available:https://doi.org/10.1111/j.1462-

Available:https://doi.org/10.1111/j.1462-2920.2005.00892.x

- 217. Ramirez KS, Craine JM, Fierer N. Consistent effects of nitrogen amendments on soil microbial communities and processes across biomes. Global Change Biology. 2012;18(6):1918-1927. Available:https://doi.org/10.1111/j.1365-2486.2012.02639.x
- 218. Pester M, Knorr KH, Friedrich MW, Wagner M, Loy A. Sulfate-reducing microorganisms in wetlands – fameless actors in carbon cycling and climate change. Frontiers in Microbiology. 2012;3:72. Available:https://doi.org/10.3389/fmicb.201 2.00072
- 219. Chaparro JM, Sheflin AM, Manter DK, Vivanco JM. Manipulating the soil microbiome to increase soil health and plant fertility. Biology and Fertility of Soils. 2012;48(5):489-499. Available:https://doi.org/10.1007/s00374-012-0691-4
- Miransari M. Hyperaccumulators, arbuscular mycorrhizal fungi and stress of heavy metals. Biotechnology Advances. 2011;29(6):645-653. Available:https://doi.org/10.1016/j.biotecha dv.2011.04.006
- 221. Frostegård Å, Tunlid A, Bååth E. Phospholipid fatty acid composition, biomass, and activity of microbial communities from two soil types experimentally exposed to different heavy

metals. Applied and Environmental Microbiology. 1993;59(11):3605-3617. Available:https://doi.org/10.1128/aem.59.1 1.3605-3617.1993

- 222. Nazaries L, Murrell JC, Millard P, Baggs L, Singh BK. Methane, microbes and models: Fundamental understanding of the soil methane cycle for future predictions. Environmental Microbiology. 2013;15 (9):2395-2417. Available:https://doi.org/10.1111/1462-
 - 2920.12149
- 223. Rousk J, Brookes PC, Bååth E. Contrasting soil pH effects on fungal and bacterial growth suggest functional redundancy in carbon mineralization. Applied and Environmental Microbiology. 2009;75(6):1589-1596. Available:https://doi.org/10.1128/AEM.027 75-08
- 224. Ramirez KS, Lauber CL, Knight R, Bradford MA, Fierer N. Consistent effects of nitrogen fertilization on soil bacterial communities in contrasting systems. Ecology. 2010;91(12):3463-3470. Available: https://doi.org/10.1890/10-0426.1
- 225. Hiscox J, Savoury M, Müller CT, Lindahl BD, Rogers HJ, Boddy L. Priority effects during fungal community establishment in beech wood. The ISME Journal. 2015;9(10):2246-2260. Available:

https://doi.org/10.1038/ismej.2015.38

- 226. Liesack W, Schnell S, Revsbech NP. Microbiology of flooded rice paddies. FEMS Microbiology Reviews. 2000;24(5):625-645. Available:https://doi.org/10.1111/j.1574-6976.2000.tb00563.x
- 227. Thomson BC, Tisserant E, Plassart P, Uroz S, Griffiths RI, Hannula SE, Buée M, Mougel C, Ranjard L, Van Veen JA, Martin F, Bailey MJ, Lemanceau P. Soil conditions and land use intensification effects on soil microbial communities across a range of European field sites. Soil Biology and Biochemistry. 2015;88:403-413.

Available:https://doi.org/10.1016/j.soilbio.2 015.06.012

228. Finlay RD. Ecological aspects of mycorrhizal symbiosis: With special emphasis on the functional diversity of interactions involving the extraradical mycelium. Journal of Experimental Botany. 2008;59(5):1115-1126.

Available:https://doi.org/10.1093/jxb/ern05 9

- 229. Canfora L, Bacci G, Pinzari F, Lo Papa G, Dazzi C, Benedetti A. Salinity and bacterial diversity: To what extent does the concentration of salt affect the bacterial community in a saline soil? Plos One. 2014;9(9):e106662. Available:https://doi.org/10.1371/journal.po ne.0106662
- 230. López-Mondéjar R, Zühlke D, Becher D, Riedel K, Baldrian P. Cellulose and hemicellulose decomposition by forest soil bacteria proceeds by the action of structurally variable enzymatic systems. Scientific Reports. 2016;6(1):25279. Available:https://doi.org/10.1038/srep2527 9
- 231. Duchicela J, Sullivan TS, Bontti E, Bever JD. Soil aggregate stability increase is strongly related to fungal community succession along an abandoned agricultural field chronosequence in the Bolivian Altiplano. Journal of Applied Ecology. 2013;50(5):1266-1273. Available:https://doi.org/10.1111/1365-266 4.12130
- 232. Jacobsen CS, Hjelmsø MH. Agricultural soils, pesticides and microbial diversity. Current Opinion in Biotechnology. 2014;27:15-20. Available:https://doi.org/10.1016/j.copbio.2 013.09.003
- 233. Lauber CL, Strickland MS, Bradford MA, Fierer N. The influence of soil properties on the structure of bacterial and fungal communities across land-use types. Soil Biology and Biochemistry. 2008;40(9):2407-2415. Available:https://doi.org/10.1016/j.soilbio.2 008.05.021
- 234. Richardson AE, Simpson RJ. Soil microorganisms mediating phosphorus availability. Plant Physiology. 2011;156 (3):989-996. Available:https://doi.org/10.1104/pp.111.17 5448
- Trivedi P, Delgado-Baquerizo M, Trivedi C, Hu H, Anderson IC, Jeffries TC, Zhou J, Singh BK. Microbial regulation of the soil carbon cycle: Evidence from gene–enzyme relationships. The ISME Journal. 2016;10(11):2593-2604. Available:https://doi.org/10.1038/ismej.201 6.65
- 236. Mendes R, Kruijt M, De Bruijn I, Dekkers E, Van Der Voort M, Schneider JHM,

Piceno YM, DeSantis TZ, Andersen GL, Bakker PAHM, Raaijmakers JM. Deciphering the rhizosphere microbiome for disease-suppressive bacteria. Science. 2011;332(6033):1097-1100. Available:https://doi.org/10.1126/science.1 203980

- 237. Jangid K, Williams MA, Franzluebbers AJ, Schmidt TM, Coleman DC, Whitman WB. Land-use history has a stronger impact on soil microbial community composition than aboveground vegetation and soil properties. Soil Biology and Biochemistry. 2011;43(10):2184-2193. Available:https://doi.org/10.1016/j.soilbio.2 011.06.022
- 238. Attard E, Poly F, Commeaux C, Laurent F, Terada A, Smets BF, Recous S, Roux XL. Shifts between Nitrospira- and Nitrobacterlike nitrite oxidizers underlie the response of soil potential nitrite oxidation to changes in tillage practices. Environmental Microbiology. 2010;12(2):315-326. Available:https://doi.org/10.1111/j.1462-2920.2009.02070.x
- 239. Rawls WJ, Pachepsky YA, Ritchie JC, Sobecki TM, Bloodworth H. Effect of soil organic carbon on soil water retention. Geoderma. 2003;116(1):61-76. Available:https://doi.org/10.1016/S0016-7061(03)00094-6

© Copyright (2024): Author(s). The licensee is the journal publisher. This is an Open Access article distributed under the terms of the Creative Commons Attribution License (http://creativecommons.org/licenses/by/4.0), which permits unrestricted use, distribution, and reproduction in any medium, provided the original work is properly cited.

Peer-review history: The peer review history for this paper can be accessed here: https://www.sdiarticle5.com/review-history/115040